

### Navarro

# Elevation A





### Elevation **B**

## Elevation C



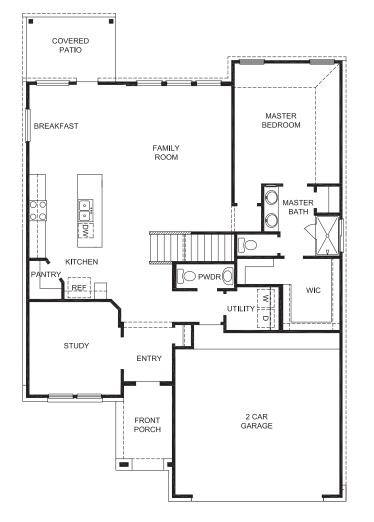


### Elevation D

Prices, products, standard features, available options, front elevations and specifications are subject to change without notice and will vary between communities. Graphics, designs, plans, options, room sizes and square footage contained herein are approximate and should be considered estimates only. Plans are not drawn to scale. Plan 2352. Rev, 7/9/18 South, v6



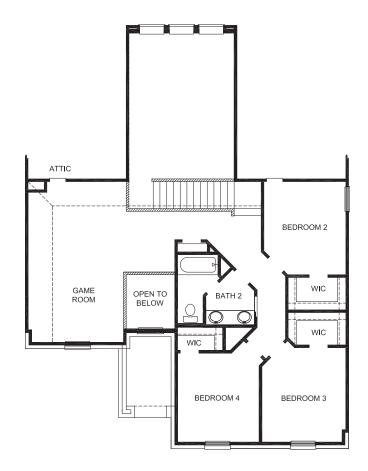




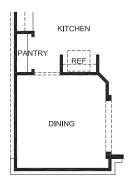
FIRST FLOOR PLAN



OPTIONAL MASTER BATH 36"X 60" TUB & 36"X36" SHOWER



SECOND FLOOR PLAN



OPTIONAL DINING ROOM

