



Elevation B



Elevation M



Elevation N





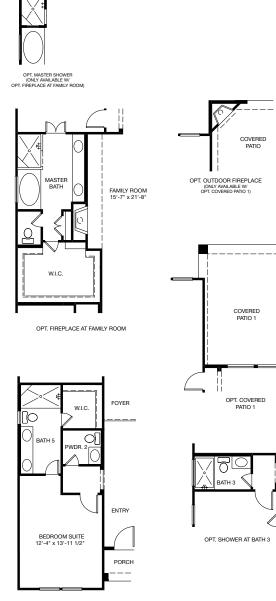
## Plan 4067

Elevation A

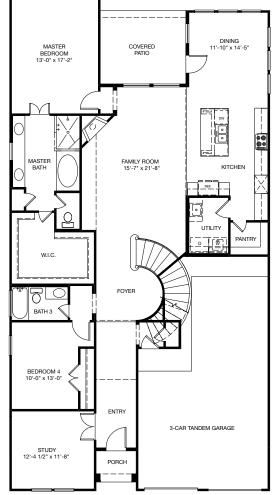




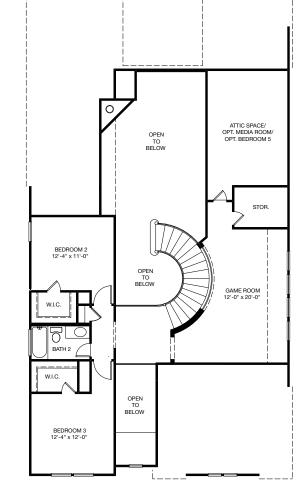
M







- -- --



OPT. BEDROOM SUITE W/ POWDER BATH



COVERED PATIO

OPT. SLIDING DOORS

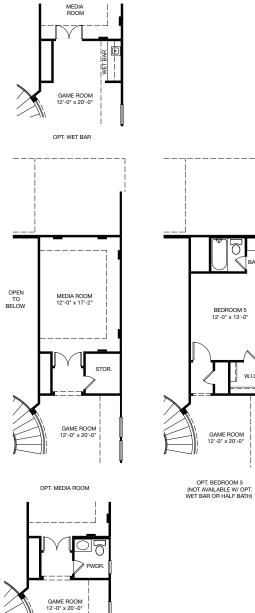
BATH 3

BEDROOM 4

OPT. LOCKERS

OPT. POWDER BATH

## Plan 4067



6 BEDROOM 5 12'-0" x 13'-0" W.I.C GAME ROOM 12'-0" x 20'-0"

## Second Floor

OPT. HALF BATH