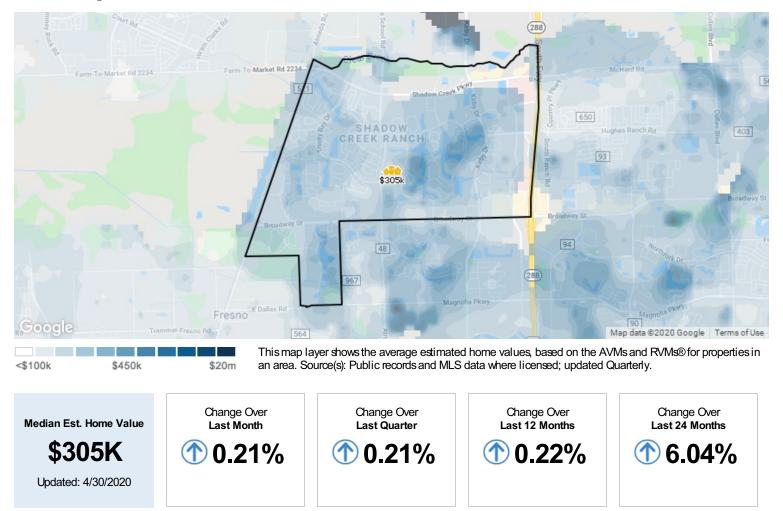


#### Market Snapshot: Estimated Home Values



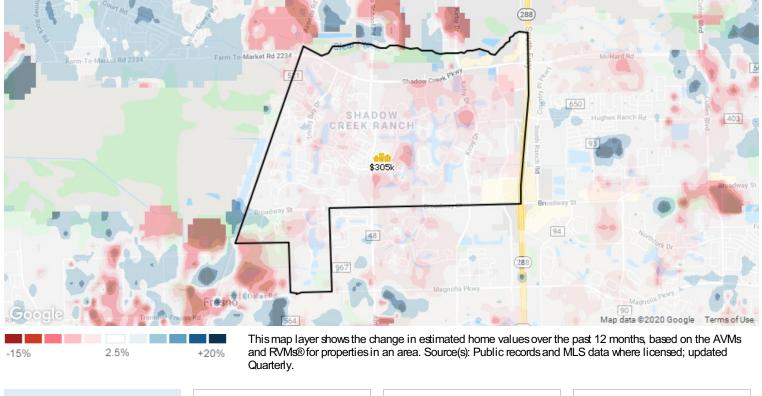
About this Data: Estimated home values are generated by a valuation model and are not formal appraisals. Valuations are based on public records and MLS data where licensed. The metrics shown here reflect **All Residential Properties** data.







Market Snapshot: 12-Month Change in Estimated Value





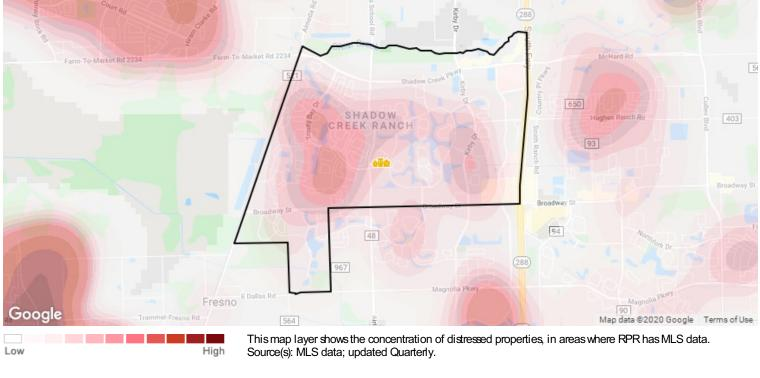
About this Data: Estimated home values are generated by a valuation model and are not formal appraisals. Valuations are based on public records and MLS data where licensed. The metrics shown here reflect **All Residential Properties** data.







Market Snapshot: Concentration of Distressed Properties





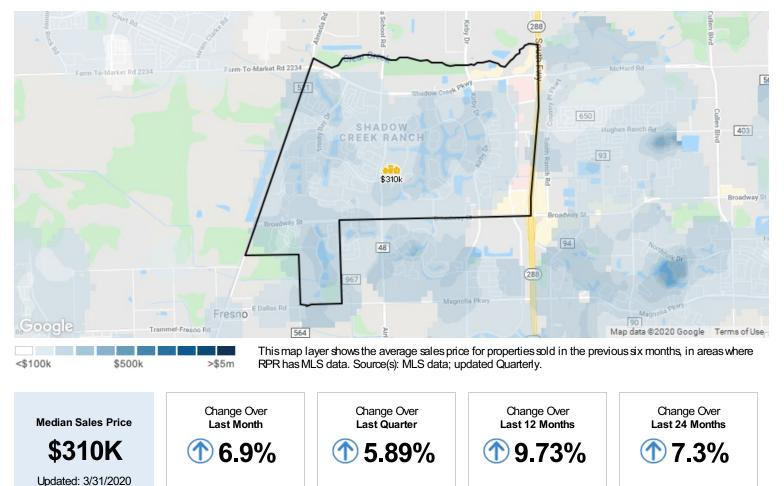
About this data: The metrics displayed here reflect distressed property counts (listings and public records) for **All Residential Properties** as of 5/13/2020.

♣RPR<sup>®</sup>





#### Market Snapshot: Sales Price



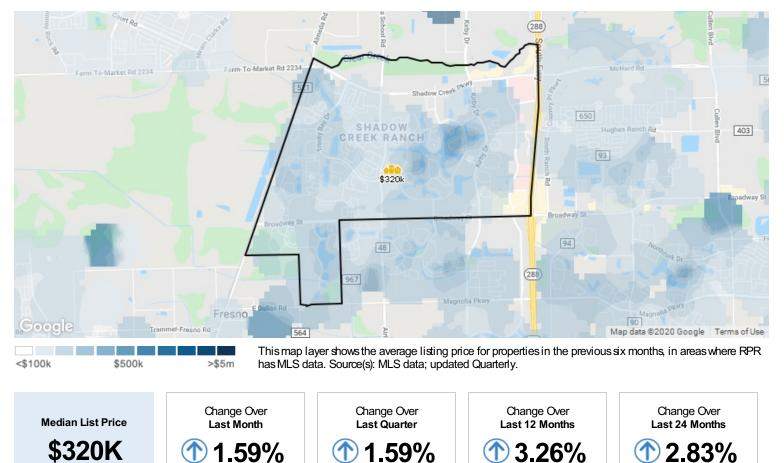
About this data: The Metrics displayed here reflect median sales price for All Residential Properties using MLS listing data.







#### Market Snapshot: List Price



About this data: The Metrics displayed here reflect median list price for All Residential Properties using MLS listing data.

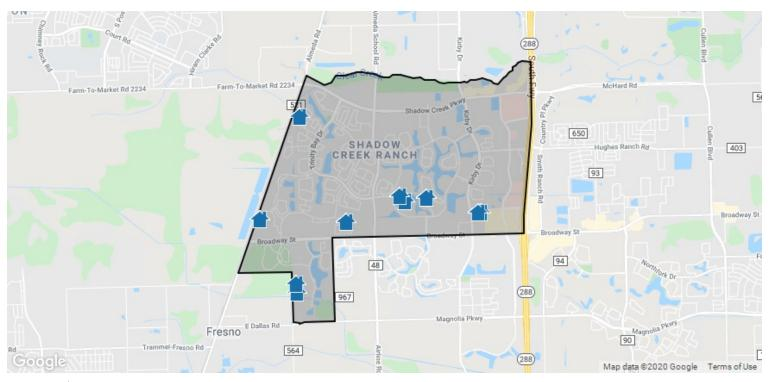
Updated: 3/31/2020





Market Activity Report

# Market Activity Summary Stats



Search Criteria Location: Shadow Creek Ranch in Pearland, TX; Date: Changes in the Last 3 Months; Change Types: New Listings; Property Types: Single Family Residence, Condo/Townhouse/Apt, Coop; Maximum Properties per Status: 10; Sort Order: Recently updated

	Arrow Listings
Number of Properties	10
Low Price / Value	\$217,500
Median Price / Value	\$329,450
High Price / Value	\$680,000
Average Price / Sq. Ft.	\$119
Median Price / Sq. Ft.	\$120
Average Days in RPR	19
Median Days in RPR	9
Total Volume	\$3,644,650

