
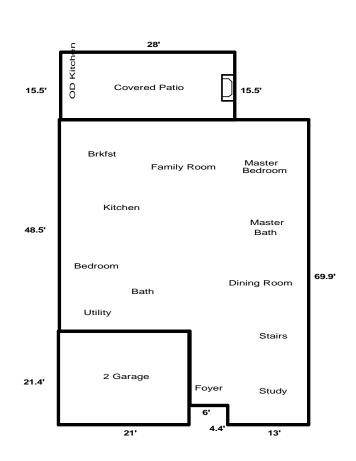
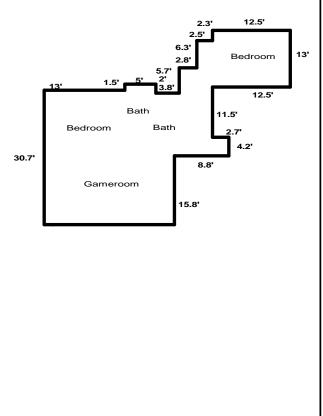
File No. bm20292







SUMMARY	SQ FT AREA	PERIMETER	AREA CALCULATION DETAILS					
iving Area			First Floor					
First Floor	2320	220	40.0	X	48.5	=	1940.0	
Second Floor	958	178	19.0	Χ	17.0	=	323.0	
Total	3278	397	13.0	X	4.4	=	57.2	
			Total				2320.2	
Garage/Carport			Second Floor					
Attached Garage	449	85		Χ	13.0	=	162.5	
			2.5	Χ	26.4	=	66.0	
Porches/Patios			2.8	X	20.1	=	56.2	
Patio	434	87	5.0	X	32.2		161.0	
			13.0	X	30.7	=	399.1	
			3.8	Χ	14.4		54.7	
			2.7	Χ	4.2		11.3	
			3.0	Χ	15.8	=	47.4	
					Total		958.2	
							l	