

PARK AT NORTHWOOD



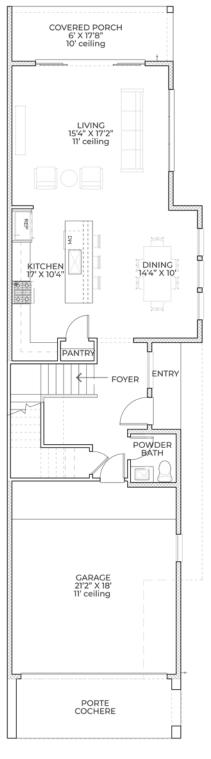
To learn more about this community, please contact:

MICHAEL AFSHARI

832.875.3252 MichaelA@HappenHouston.com



CITY HOMES PARK AT NORTHWOOD THE BROOKE | 2,108 SQ.FT.



FIRST FLOOR



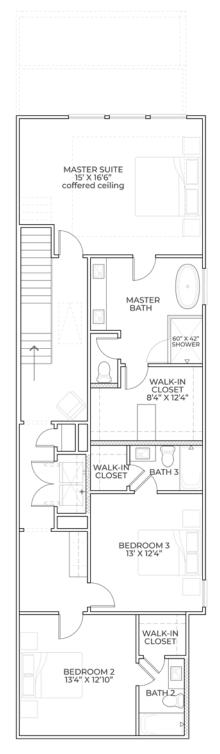
SECOND FLOOR



CITY HOMES PARK AT NORTHWOOD THE MONTIE | 2,220 SQ.FT.



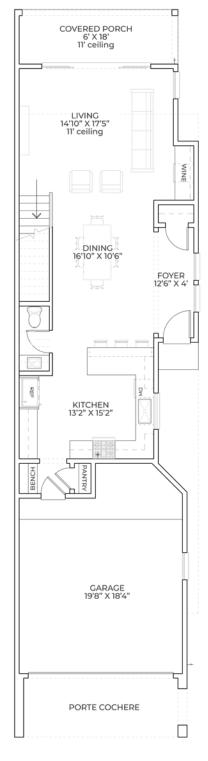
FIRST FLOOR



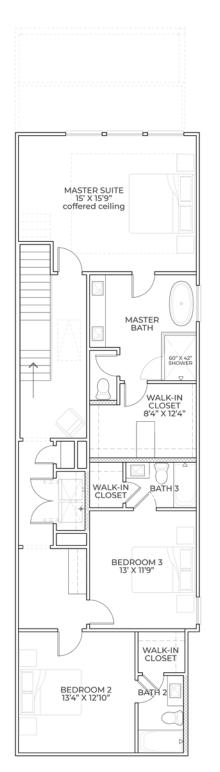
SECOND FLOOR



PARK AT NORTHWOOD THE ARCHER | 2,163 SQ.FT.



FIRST FLOOR

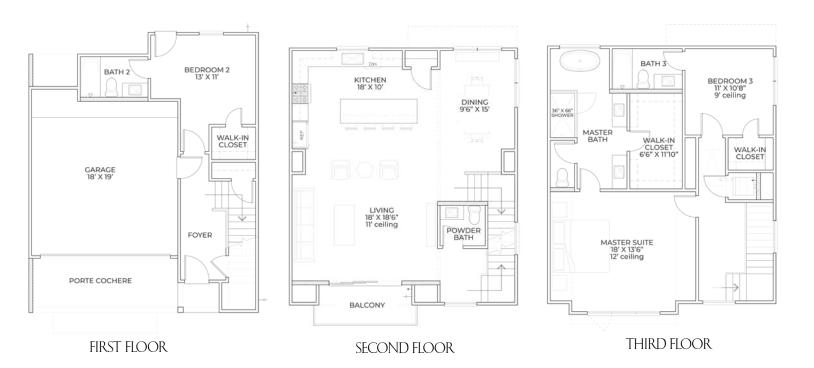


SECOND FLOOR



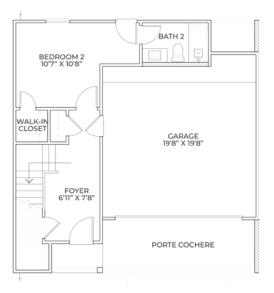


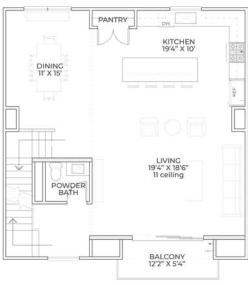
PARK AT NORTHWOOD THE TRAVIS | 2,120 SQ.FT.





PARK AT NORTHWOOD THE WALTON | 2,296 SQ.FT.







FIRST FLOOR SECOND FLOOR THIRD FLOOR



PARK AT NORTHWOOD

FEATURES & SPECIFICATIONS

FIRST FLOOR (ENTRY WAY, FIRST BEDROOM, FIRST BATHROOM):

- Engineered Swiss Flooring throughout
- Coat Closet
- Quartz Countertops
- Undermount Sink
- Moen Plumbing Fixtures
- Laminate Wood Steps up to Second Floor

SECOND FLOOR (Owners Suite + 2 Guest Bedrooms):

- Engineered Swiss Flooring throughout Second Floor
- Laminate Wood Treads
- Quartz Countertops
- Subway Tile Backsplash
- Paint Grade Shaker Cabinets
- Powder Room with Pedestal Sink

Master Bedroom and Bathroom:

- Engineered Swiss Flooring
- Coffered Ceilings
- Designer Porcelain Tile, Bath & Shower Tile
- Free-Standing Soaking Tub
- Frameless Glass Enclosed Shower
- Moen Plumbing Fixtures
- Undermount Dual Sink
- Quartz Countertops
- Framed Mirrors
- Shaker Cabinets
- Walk-in Closet with Built-ins
- Private Water Closet

Secondary Bedrooms and Bathrooms:

- Designer Plush Carpet with Thick Padding
- Designer Porcelain Flooring and Paneling in Shower
- Quartz Countertops
- Undermout Sink
- Moen Plumbing Fixtures
- Shaker Cabinets

MECHANICAL SPECIFICATIONS:

Foundation:

- Engineered Post Tension Foundation
- 3,000 PSI Concrete
- Engineered Building Pads

Frame and Cornice:

- Engineered Structural Framing
- 2"x4" Stud Grade Fire Walls, Every 16" (+or-) O.C.
- Yellow Pine Ceiling Joints 16" (+or-) O.C.
- Yellow Pine Rafters, 16" (+or-) O.C.
- 7/16" OSB Roof Decking with TechShield Radiant Barrier
- 7/16" OSB Sheathing
- Engineered Wood Trusses per Floor
- 3/4" Tonque and Groove Subfloor

- · Cem Plank Siding
- All Subfloor is Glued, Nailed and Screwed
- Anthony Power Beams
- Windstorm per Plans and Codes

Windows:

Aluminum Frame, Insulated (Double Pane), Clear Glass with Low-E

Ceiling Heights:

- 11' First Floor
- 9' Second Floor

Exterior:

- HardiPlank Siding or Hardi Stucco Board
- Sherwin Williams Conflex Elastomeric Coating
- 30-Year Roof Shingle

Air Conditioning and Heating:

- 3.5 Ton, 16 SEER A/C System
- Trane Condensing Unit
- Trane Furnace
- R-8/6 Silver Flex Duct in Attic
- Programmable Thermostats

Electrical:

- All Copper Wiring throughout the House
- GFI Safety Switches where Required by Codes
- 150 AMP Main Electric Panel
- All Other Electrical Wiring as per Floor Plans
- Recessed Can LED Lighting

Plumbing:

- CPVC Vents and Drain Pipes
- Black Steel Pipes for Gas
- Insulated Exposed Water Lines
- 40-Gallon Water Heater

Insulation:

Area:	Material:	R-Value:	Thickness:
Exterior Walls	Batt	R-19	5 "
Cold Floors	Batt	R-19	12"
Ceilings	Batt	R-19	5 ″
Attic	Blown	R-38	12"

Appliances:

- Washer: Samsung WF42H5000AW
- Dryer: Samsung DV42H5000EW
- Dishwasher: Samsung DW80M2020US
- Cooktop: Samsung NX58K3310SS
- Microwave: Samsung ME16K3000AS
- Refrigerator: Samsung RS25J500DSR



CITY HOMES PARK AT NORTHWOO SITE PLA

SITE PLAN



NORTHWOOD STREE

1808 A The Montie 1714 THE BROOKE 1712 THE MONTIE 1710 The Brooke 1708 The Montie 1706 THE BROOKE 1626 The Montie 1624 The Brooke 1622 The Montie 1620 THE BROOKE 1618 THE MONTIE 1616 The Brooke 1614 The Montie 1612 The Brooke 1610 The Montie 1608 The Brooke 1606 The Archer 1604 The Archer 1602 THE ARCHER 710 The 706 The 708 ТНЕ **TRAVIS TRAVIS** Walton

To learn more about this community, please contact:

MICHAEL AFSHARI

832.875.3252 MichaelA@HappenHouston.com

LOUISE STREET

ce is the ultimate luxury