

# PROPERTY INSPECTION REPORT

Prepared For:	Debbie Wixson				
·	(Name of Client)				
Concerning:	5841 Darling Street B, Houston, TX 77007 (Address or Other Identification of Inspected Property)				
-	(Address or Other Identification of Inspected	ed Property)			
Bv:	Erick Scheuermann Lic.#: 21458 (Name and License Number of Inspector)	03/19/2021			
<b>,</b>	(Name and License Number of Inspector)	(Date)			
	(Name, License Number of Sponsoring I	nspector)			
PL	IRPOSE, LIMITATIONS AND INSPECTOR / CLIENT RESPO	NSIBILITIES			

This property inspection report may include an inspection agreement (contract), addenda, and other information related to property conditions. If any item or comment is unclear, you should ask the inspector to clarify the findings. It is important that you carefully read ALL of this information.

This inspection is subject to the rules ("Rules") of the Texas Real Estate Commission ("TREC"), which can be found at www.trec.texas.gov.

The TREC Standards of Practice (Sections 535.227-535.233 of the Rules) are the minimum standards for inspections by TREC- licensed inspectors. An inspection addresses only those components and conditions that are present, visible, and accessible at the time of the inspection. While there may be other parts, components or systems present, only those items specifically noted as being inspected were inspected. The inspector is NOT required to turn on decommissioned equipment, systems, utility services or apply an open flame or light a pilot to operate any appliance. The inspector is NOT required to climb over obstacles, move furnishings or stored items. The inspection report may address issues that are code-based or may refer to a particular code; however, this is NOT a code compliance inspection does NOT verify compliance with manufacturer's installation instructions. The inspection does NOT imply insurability or warrantability of the structure or its components. Although some safety issues may be addressed in this report, this inspection is NOT a safety/code inspection, and the inspector is NOT required to identify all potential hazards.

In this report, the inspector shall indicate, by checking the appropriate boxes on the form, whether each item was inspected, not inspected, not present or deficient and explain the findings in the corresponding section in the body of the report form. The inspector must check the Deficient (D) box if a condition exists that adversely and materially affects the performance of a system or component or constitutes a hazard to life, limb or property as specified by the TREC Standards of Practice. General deficiencies include inoperability, material distress, water penetration, damage, deterioration, missing components, and unsuitable installation. Comments may be provided by the inspector whether or not an item is deemed deficient. The inspector is not required to prioritize or emphasize the importance of one deficiency over another.

Some items reported may be considered life-safety upgrades to the property. For more information, refer to Texas Real Estate Consumer Notice Concerning Recognized Hazards or Deficiencies below.

THIS PROPERTY INSPECTION IS NOT A TECHNICALLY EXHAUSTIVE INSPECTION OF THE STRUCTURE, SYSTEMS OR COMPONENTS. This inspection may not reveal all deficiencies. A real estate inspection helps to reduce some of the risk involved in purchasing a home, but it cannot

eliminate these risks, nor can the inspection anticipate future events or changes in performance due to changes in use or occupancy. If is recommended that you obtain as much information as is available about this property, including seller's disclosures, previous inspection reports, engineering reports, building/remodeling permits, and reports performed for and by relocation companies, municipal inspection departments, lenders, insurers, and appraisers. You should also attempt to determine whether repairs, renovation, remodeling, additions, or other such activities have taken place at this property. It is not the inspector's responsibility to confirm that information obtained from these sources is complete or accurate or that this inspection is consistent with the opinions expressed in previous or future reports.

ITEMS IDENTIFIED IN THE REPORT DO NOT OBLIGATE ANY PARTY TO MAKE REPAIRS OR TAKE OTHER ACTIONS, NOR IS THE PURCHASER REQUIRED TO REQUEST THAT THE SELLER TAKE ANY ACTION. When a deficiency is reported, it is the client's responsibility to obtain further evaluations and/or cost estimates from qualified service professionals. Any such follow-up should take place prior to the expiration of any time limitations such as option periods.

Promulgated by the Texas Real Estate Commission (TREC) P.O. Box 12188, Austin, TX 78711-2188 (512) 936-3000 <u>http://www.trec.texas.gov</u>

### Report Identification: 521091-986

Evaluations by qualified tradesmen may lead to the discovery of additional deficiencies which may involve additional repair costs. Failure to address deficiencies or comments noted in this report may lead to further damage of the structure or systems and add to the original repair costs. The inspector is not required to provide follow-up services to verify that proper repairs have been made.

Property conditions change with time and use. For example, mechanical devices can fail at any time, plumbing gaskets and seals may crack if the appliance or plumbing fixture is not used often, roof leaks can occur at any time regardless of the apparent condition of the roof, and the performance of the structure and the systems may change due to changes in use or occupancy, effects of weather, etc. These changes or repairs made to the structure after the inspection may render information contained herein obsolete or invalid. This report is provided for the specific benefit of the client named above and is based on observations at the time of the inspection. If you did not hire the inspector yourself, reliance on this report may provide incomplete or outdated information. Repairs, professional opinions or additional inspection reports may affect the meaning of the information in this report. It is recommended that you hire a licensed inspector to perform an inspection to meet your specific needs and to provide you with current information concerning this property.

### TEXAS REAL ESTATE CONSUMER NOTICE CONCERNING HAZARDS OR DEFICIENCIES

Each year, Texans sustain property damage and are injured by accidents in the home. While some accidents may not be avoidable, many other accidents, injuries, and deaths may be avoided through the identification and repair of certain hazardous conditions. Examples of such hazards include:

- malfunctioning, improperly installed, or missing ground fault circuit protection (GFCI) devices for electrical receptacles in garages, bathrooms, kitchens, and exterior areas.
- malfunctioning arc fault protection (AFCI) devices;
- ordinary glass in locations where modern construction techniques call for safety glass;
- malfunctioning or lack of fire safety features such as smoke alarms, fire-rated doors in certain locations, and functional emergency escape and rescue openings in bedrooms;
- malfunctioning carbon monoxide alarms;
- excessive spacing between balusters on stairways and porches;
- improperly installed appliances;
- improperly installed or defective safety devices;
- lack of electrical bonding and grounding; and
- lack of bonding on gas piping, including corrugated stainless steel tubing (CSST).

To ensure that consumers are informed of hazards such as these, the Texas Real Estate Commission (TREC) has adopted Standards of Practice requiring licensed inspectors to report these conditions as "Deficient" when performing an inspection for a buyer or seller, if they can be reasonably determined.

These conditions may not have violated building codes or common practices at the time of the construction of the home, or they may have been "grandfathered" because they were present prior to the adoption of codes prohibiting such conditions. While the TREC Standards of Practice do not require inspectors to perform a code compliance inspection, TREC considers the potential for injury or property loss from the hazards addressed in the Standards of Practice to be significant enough to warrant this notice.

Contract forms developed by TREC for use by its real estate license holders also inform the buyer of the right to have the home inspected and can provide an option clause permitting the buyer to terminate the contract within a specified time. Neither the Standards of Practice nor the TREC contract forms require a seller to remedy conditions revealed by an inspection. The decision to correct a hazard or any deficiency identified in an inspection report is left to the parties to the contract for the

sale or purchase of the home.

INFORMATION INCLUDED UNDER "ADDITIONAL INFORMATION PROVIDED BY INSPECTOR", OR PROVIDED AS AN ATTACHMENT WITH THE STANDARD FORM, IS NOT REQUIRED BY THE COMMISSION AND MAY CONTAIN CONTRACTUAL TERMS BETWEEN THE INSPECTOR AND YOU, AS THE CLIENT. THE COMMISSION DOES NOT REGULATE CONTRACTUAL TERMS BETWEEN PARTIES. IF YOU DO NOT UNDERSTAND THE EFFECT OF ANY CONTRACTUAL TERM CONTAINED IN THIS SECTION OR ANY ATTACHMENTS, CONSULT AN ATTORNEY.

ADDITIONAL INFORMATION PROVIDED BY INSPECTOR



Home Inspection Report

Prepared exclusively for **Debbie Wixson** 



PROPERTY INSPECTED: 5841 Darling Street B Houston, TX 77007 DATE OF INSPECTION: 03/19/2021 Inspection No. 521091-986

## **INSPECTED BY:**

Todd Goodwin 6606 FM Rd. 1488 Suite 148 - 327 Magnolia, TX 77354 todd.goodwin@pillartopost.com (281) 628-4418

# **INSPECTOR:**

Erick Scheuermann Lic.#: 21458 erick.scheuermann@pillartopost.com (281) 628-4418

Each office is independently owned and operated

l = In:	spec	ted		NI = Not Inspected	NP = Not Present	D = Deficient				
I	NI	NP	D*							
	REPORT SUMMARY									
				I. S	TRUCTURAL SYSTEMS					
				• • •	es noted at backside of the home led shingles to prevent water intr					
				<ul> <li>D. Roof Structures and Attic Comments:</li> <li>Attic access should be we loss</li> </ul>	<b>s</b> ather stripped and insulated to p	revent heat / cool				
V				<ul> <li>E. Walls (Interior and Exterior Comments:</li> <li>There is damage to the way contractor.</li> </ul>	<b>or)</b> all in the garage. Recommend re	pair by qualified				
				any location on the exterior	, cracks, etc., in the exterior vene envelope of the building, should water or pest from entering the I	be caulked or				
				<ul> <li>There is damaged trim at Recommend repair by quali</li> </ul>	the backside first floor bedroom v fied contractor.	window.				
					i <b>or)</b> alcony has the latch installed bac commend repair by qualified con					
				<ul> <li>Permanently disable the o the door in the event the op</li> </ul>	verhead garage door lock to pre- ener is engaged.	vent damage to				
				Doors do not latch. Recon	nmend adjusting the strike plates	i.				
				•	at primary bedroom balcony on t lacing the deteriorated jamb.	he third floor.				
				Hinge on primary balcony	door is loose. Recommend tighte	ening the hinge.				
V				<ul> <li>I. Stairways (Interior and Ex Comments:</li> <li>The stairwell railing betwee Recommend repair by quality</li> </ul>	en the second and third floor is lo	oose.				
				and was not operating prop	ed sealed gas log, gas start meta erly at the time of inspection. The Recommend evaluation and rep	e inspector was				

керог	t iu	enti	ncation.	521091-986, 5841 Daning Stree		03
l = Ins	spec	ted		NI = Not Inspected	NP = Not Present	D = Deficient
I	NI	NP	D*			
			<b>V</b> k	<ul> <li>Comments:</li> <li>Railings at the balconies are contractor.</li> </ul>	•	y qualified
				II. EL	ECTRICAL SYSTEMS	
			<b>√</b> E	<ul> <li>Branch Circuits, Connected Comments:</li> <li>Lights do not work. Check b required.</li> </ul>		er investigation is
				• Smoke alarms were not test Recommend verifying operation addition, all smoke alarms sho they are working or not.	on of smoke alarms prior to o	ccupancy. In
				<ul> <li>Could not verify bonding of t repair as needed by qualified</li> </ul>		evaluation and
				III. HEATING, VENTILAT	ION, AND AIR CONDITIONING	SYSTEMS
				<ul> <li>A. Heating Equipment Comments:</li> <li>There is no sediment trap lo qualified HVAC technician cor</li> </ul>	cated on the gas line. Recom	
			✓ E	<ul> <li>B. Cooling Equipment Comments:</li> <li>The typical life expectancy of is working at this time but is a future replacement.</li> </ul>		-
				• The system was operated at differential should be 16-22 de Supply air temperature for the is 47, return air temperature 68 (25 second and third floor differen and may indicate low airflow a was also clattering coming fro as needed by qualified HVAC	egrees. e first floor is 43 second floor is degrees for first floor, 21 deg tial). The differential for the fir across the coils or low refriger om the filters. Recommend eva	s 47 and third floor rees for the st floor is too high ant levels. There
			✓ (	C. Duct Systems, Chases, and	I Vents	
				<i>Comments:</i> • Install batt insulation betwee condensation build up and pre-	en ducts that touch each other	to prevent
				IV. P	LUMBING SYSTEMS	
				<ul> <li>A. Plumbing Supply, Distribut Comments:</li> <li>Back flow preventer are not Recommended installing for the</li> </ul>	installed on the outside hose	bibs.

Report Identification: 521091-986, 5841 Darling Street, B, Houston, TX 77007 03/1						
l = Inspected	NI = Not Inspected	NP = Not Present	D = Deficient			
I NI NP D*	<ul> <li>Insulate the main water s</li> </ul>	upply line to prevent possible	freezing.			
		ond floor half bath and first flo mmend evaluation and repair				
		hower, third floor back bathro water intrusion and related da				
		nk in the third floor back bath nk. Recommend repair by qua				
	exit the home are located t	nt n and temperature / pressure o high. These lines should be safety reasons. Recommend	no more than six			
	-	erating properly at the time of al life expectancy. Recommer	-			
	<ul> <li>D. Hydro-Massage Therapy Comments:</li> <li>There is no access to the</li> </ul>	Equipment motor. Recommend providing	g access.			
	•	ut off with the switch. I had to ommend repair by qualified plu	•			
	v	I. OPTIONAL SYSTEMS				
		noxide detectors present. It is detectors where gas applianc				

# Report Identification: 521091-986, 5841 Darling Street, B, Houston, TX 77007 I = Inspected NI = Not Inspected **NP = Not Present** D = Deficient I NI NP D\* INSPECTION REPORT I. STRUCTURAL SYSTEMS A. Foundations Type of Foundation(s): Slab on grade Comments: • The following areas were inaccessible or not visible, and this limited the extent of our foundation inspection: Most of the foundation system and slab. The house has a concrete slab foundation. The type and amount of steel reinforcing in the slab cannot be determined by a visual inspection. However, it is most likely conventionally reinforced with steel reinforcing bar or cable spaced uniformly throughout the slab. Grade beams under load bearing portions of the house provide the homes foundation. The grade beams are deeper than the rest of the slab and they contain additional steel reinforcing. Based on visible evidence, the structural condition of this foundation is average. We consider the home structurally sound. With normal care, and attention to maintenance of a stable moisture content in the soil surrounding the foundation, the slab should continue to be structurally sound for the foreseeable future. Soil conditions in this area are known to be unstable. No warranty against future movement can be made. Recommend obtaining all documentation from the Homeowners Association (HOA) that outlines what parts of the structure are covered by the association and what parts are the responsibility of the homeowner. **B.** Grading and Drainage Comments: Topography of the lot is generally level and drains from back to front. Drainage of the property and surrounding area was relatively good. Soil levels are within the recommended height to the foundation. Recommend obtaining all documentation from the Homeowners Association (HOA) that outlines what parts of the structure are covered by the association and what parts are the responsibility of the homeowner. $\checkmark \bigcirc \bigcirc \bigcirc \checkmark$ C. Roof Covering Materials Types of Roof Covering: Asphalt shingles Viewed From: Ground level with binoculars Comments:

NI = Not Inspected

NP = Not Present

D = Deficient

# I NI NP D\*

I = Inspected

• Missing / damaged shingles noted at backside of the home. Recommend replacing all missing damaged shingles to prevent water intrusion and related damage.



• The roof is a system that must work well together to provide weather protection for the house. The major elements in this system include the roofing or roof covering (shingles, tile, membrane), the underlayment (impregnated felt or paper, ice and water shield), metal flashing (lead, copper, aluminum, galvanized steel), sheathing (plywood, wafer board, dimensional lumber boards), and the roof rafters themselves.

The roof covering is asphalt composition shingle. The roofing is in fair condition. No determination of remaining life expectancy or insurability is implied. Roofs of this type typically last about 18-20 years or more before major roofing repairs or replacement is required. From our observations of the ceiling and attic, there is no evidence of past leaks.

With any roof, regardless of age, minor leakage should be expected from time to time, especially during periods of heavy rain. This can occur along the edges of the roof, at joints between different roof surfaces, and around penetrations through the roof. Normally, these repairs are easily accomplished.

The inspector did not get on the roof due to unsafe conditions. i.e: Over 25ft. high, steep pitch.

Recommend obtaining all documentation from the Homeowners Association (HOA) that outlines what parts of the structure are covered by the association and what parts are the responsibility of the homeowner.

 $\checkmark \square \square \checkmark$ 

# **D. Roof Structures and Attics**

Viewed From: Entered attic Approximate Average Depth of Insulation: 10 to 12 inches of insulation Comments:

# I = Inspected NI = Not Inspected

NP = Not Present

D = Deficient

# I NI NP D\*

 Attic access should be weather stripped and insulated to prevent heat / cool loss



• Roof structure is conventional wood framed rafter system. The roof framing is supported by interior and exterior bearing walls and beams. This is a standard method of construction. Ventilation is roof vents and soffit vents and appears to be adequate, and there is no evidence of excessive moisture in the attic. Insulation in the attic is blown-in type and appears to be adequate.


Areas in the attic that do not have safe access from a platform are not inspected. There may be hidden defects due to inaccessibility, HVAC equipment and duct work restricting access and the view of certain areas.



- I = Inspected NI = Not Inspected NP = Not Present D = Deficient
  - I NI NP D\*
- E. Walls (Interior and Exterior)
  - Comments:
  - There is damage to the wall in the garage. Recommend repair by qualified contractor.



• All openings, penetrations, cracks, etc., in the exterior veneer or siding, or in any location on the exterior envelope of the building, should be caulked or otherwise sealed to prevent water or pest from entering the building.



### NI = Not Inspected N

NP = Not Present

D = Deficient

# I NI NP D\*

I = Inspected

• There is damaged trim at the backside first floor bedroom window. Recommend repair by qualified contractor.

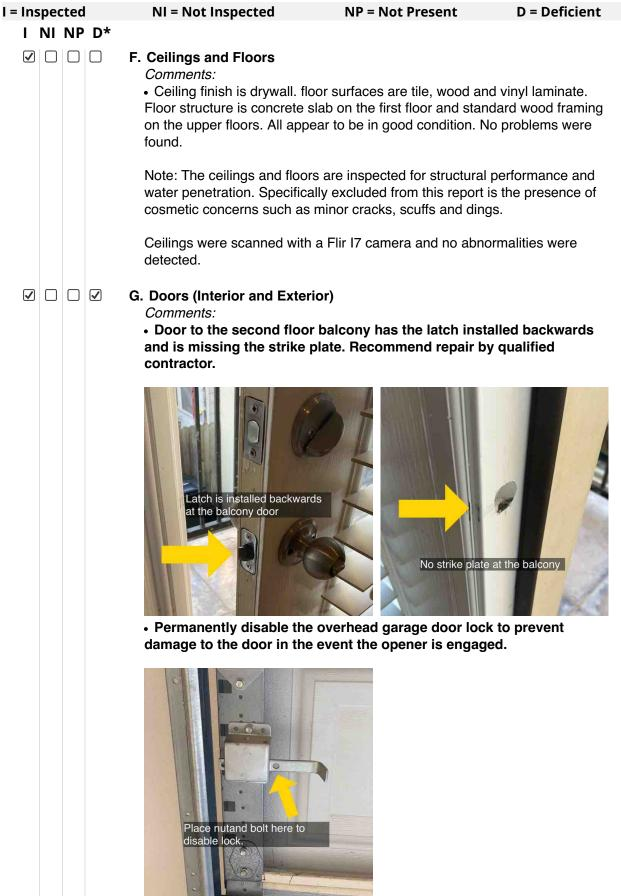


• The exterior walls of this house appear to be standard wood frame construction. The visible exterior is stucco and composite concrete veneer that has been installed over the wood framing. The interior walls are covered with drywall.

Note: The walls are inspected for structural performance and water penetration. Specifically excluded from this report is the presence of cosmetic concerns such as paint, minor cracks, scuffs and dings.


Recommend obtaining all documentation from the Homeowners Association (HOA) that outlines what parts of the structure are covered by the association and what parts are the responsibility of the homeowner.






- I = Inspected NI = Not Inspected
- NP = Not Present
- D = Deficient

- I NI NP D\*
- Doors do not latch. Recommend adjusting the strike plates.



• Door jamb is deteriorated at primary bedroom balcony on the third floor. Recommend repairing / replacing the deteriorated jamb.



- I = Inspected NI = Not Inspected NP = Not Present D = Deficient
  - I NINP D\*

 Hinge on primary balcony door is loose. Recommend tightening the hinge.



• Doors were opened and closed and locks tested.

# H. Windows

Comments:

• The windows in this house are aluminum framed, single hung, fixed and sliding, double pane windows. They are generally in good operating order. The windows in this home are good quality. While some maintenance and repairs will be needed from time to time, these windows should be serviceable for many years to come.

 $\checkmark \square \square \checkmark$ 

# I. Stairways (Interior and Exterior)

Comments:

• The stairwell railing between the second and third floor is loose. Recommend repair by qualified contractor.



D = Deficient

I = Inspected I NI NP D\*

$\checkmark$		$\checkmark$

# J. Fireplaces and Chimneys

NI = Not Inspected

Comments:

• Fireplace is a manufactured sealed gas log, gas start metal lined chimney and was not operating properly at the time of inspection. The inspector was unable to light the fireplace. Recommend evaluation and repair as needed by qualified fireplace contractor.


**NP = Not Present** 



 $\mathbf{\nabla}$ 

K. Porches, Balconies, Decks, and Carports *Comments:* 

• Railings at the balconies are rusted. Recommend repair by qualified contractor.



☑ □ □ □ L. Other

Comments:

• Countertops and a representative number of cabinets were inspected and found to be in good condition and functioning properly.

NI = Not Inspected

D = Deficient

### I = Inspected I NI NP D\*

# II. ELECTRICAL SYSTEMS

### A. Service Entrance and Panels Comments:


• Main distribution panel is 150 amp, 120/240 volt, aluminum service wires utilizing breakers and is located in the garage of the home. Service is provided overhead from the utility company. Copper type wiring exists for branch circuits. The A/C disconnect box is located on the back side of the home and appears to be secured.

**NP = Not Present** 

There is a 150 amp service disconnect located at the back of the home and at the meters on the street side of the building.

A typical electrical system consists of two distinct components: (1) The electric service entrance, and (2) The electric circuits. The service entrance determines the capacity of the electric power available to the home. The electric circuits distribute the power throughout the home. Electrical devices in a home typically use either 120 or 240 voltage electricity. The major appliances, such as clothes dryers, kitchen ranges, water heaters, air conditioners and electric heating units require 240 volts. General purpose circuits (lighting, outlets, ect.) require 120 volts. At the time of inspection, there were no signs of arcing, sparking or overheating present.

All electrical panels were scanned with a Flir I7 infrared camera and no abnormalities were noted.



I = Inspected NI = Not Inspected D = Deficient

I NI NP D\*





# **B.** Branch Circuits, Connected Devices, and Fixtures Type of Wiring: Copper

Comments:

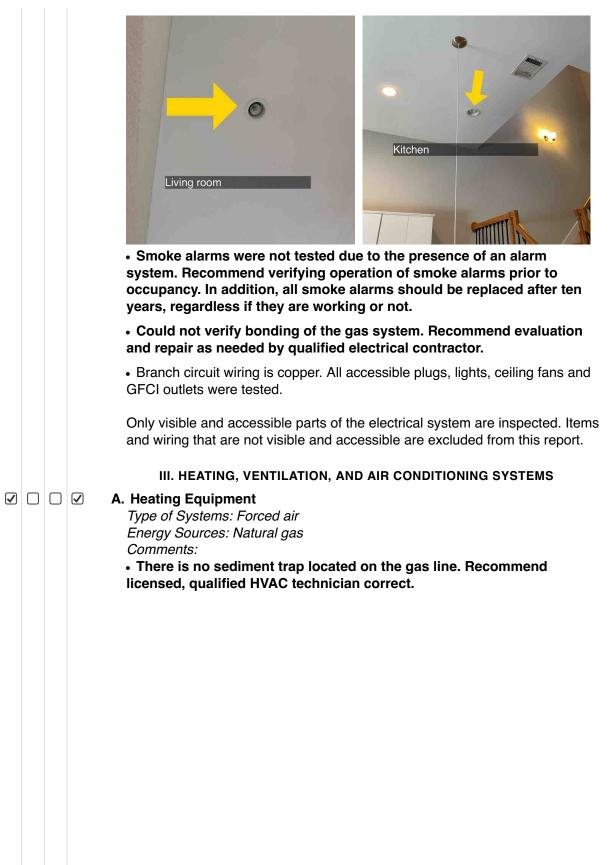
The meters were not identified by unit

· Lights do not work. Check bulbs and if the are okay further investigation is required.



I = Inspected NI = Not Inspected NP = Not Present D = Deficient

# I NI NP D\*



D = Deficient

I = Inspected NI = Not Inspected

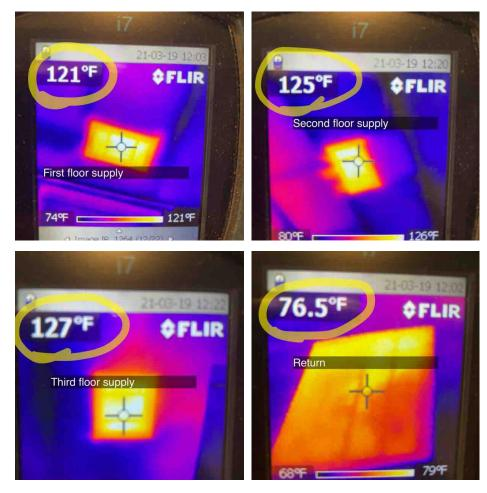
I NI NP D\*

• The furnace is located inside the attic. The equipment is in good condition relative to the age of the equipment. The system was operated and appears to be operating properly, delivering sufficient heat to all areas.

**NP = Not Present** 

Please be aware that the heat exchanger (which is the central and most critical part of a hot air furnace) could only be viewed to a limited extent. Those areas that were visible appeared to be serviceable. You should understand that this is a very limited examination and not a conclusive evaluation of the heat exchanger. A conclusive evaluation can only be done either visually by at least a partial dismantling of the furnace or by a smoke test or other test that would identify combustion products in the heated air.

The unit should be serviced by a licensed, qualified HVAC technician prior to each heating season.



# **B. Cooling Equipment**

*Type of Systems: Split system central air conditioning Comments:* 

• The typical life expectancy of the a/c equipment is 12-15 years. The system is working at this time but is at the end of its typical life expectancy, budget for future replacement.

 $\checkmark \square \square \checkmark$ 

l = Inspected			NI = Not Inspected	NP = Not Present	D = Deficient
I NI NP D*		D*	-		
			• The system was operated an air differential should be 16-22 Supply air temperature for the third floor is 47, return air temperature 68 ( 25 second and third floor differen too high and may indicate low levels. There was also clatteri evaluation and repair as need	2 degrees. e first floor is 43 second flo degrees for first floor, 21 o ntial). The differential for t v airflow across the coils o ng coming from the filters	oor is 47 and degrees for the he first floor is or low refrigerant 5. Recommend
			• The evaporator coil is located the back side of the home. The condition compared to age of the	equipment is installed prope	
			In the cooling mode, this system approximately 4 tons of cooling. adequate for this size house. It s the air conditioner compressor/o According to the data plate, this should be determined from the p system components have been	According to our calculation should be kept in mind that to ondenser is approximately unit was manufactured in S present owner if any compre-	ns, this will be the average life of 12 to 15 years. eptember 2005. It essor/condensing
			Our visual inspection of the air of refrigerant charge or test for leal cleaning and maintenance perio and inspected if the owner's reco has been performed within the la	ks in the system. The evapo dically. The coil should be c ords do not indicate that this	rator coil needs leaned, serviced
			The system was operated and to appears to be in need of service	•	pection the system
		✓ C.	<ul> <li>Duct Systems, Chases, and V Comments:</li> <li>Install batt insulation betwee condensation build up and pression</li> </ul>	en ducts that touch each c	-

• All visible ductwork in the attic appears to be connected, in good condition and functioning properly at the time of inspection.

MADAM

# I = Inspected NI = Not Inspected NP = Not Present D = Deficient I NI NP D\* IV. PLUMBING SYSTEMS IV. PLUMBING SYSTEMS Location of water meter: Next to street Location of main water supply valve: Next to house Static water pressure reading: 40 to 50 psi at time of inspection Comments: • Back flow preventer are not installed on the outside hose bibs. Recommended installing for the safety of the water supply.





D = Deficient

NI = Not Inspected NP = Not Present

I NI NP D\*

I = Inspected

• City water supply system. Supply system appears to be PEX. All fixtures inside and outside the home were tested and have good functional flow. Where visible, this system was in good condition at the time of inspection.

Most pipes are concealed and therefore are unable to be inspected. Only visible and accessible pipes of the plumbing system are inspected. Plumbing pipes that are not visible and accessible are excluded from this report.

All accessible plumbing fixtures were scanned with a Flir I7 infrared camera and no abnormalities were noted.



 $\checkmark \square \square \checkmark$ 

B. Drains, Wastes and Vents Comments:

• The lavatories in the second floor half bath and first floor bathroom have a cracks in the basins. Recommend evaluation and repair as needed by qualified plumbing contractor.

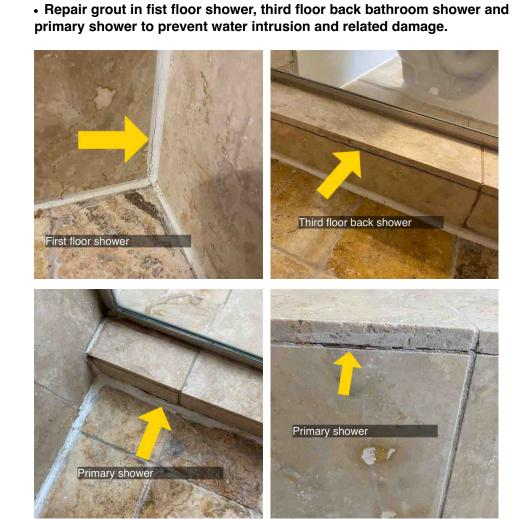


I = Inspected NI = Not Inspected

NP = Not Present

D = Deficient

# I NI NP D\*



• Commode leaks at the tank in the third floor back bathroom. I left the water shut off and drained the tank. Recommend repair by qualified plumbing contractor.



		ication:	521091-986, 5841 Darling Str			03/19/2021
l = Inspect			NI = Not Inspected	NP = Not Present	D = Deficient	
	NP	D*	• The main sewer system is The drain, waste and vent s tested with water running for Most pipes are concealed at pipes of the plumbing system visible and accessible are ex- contribute significantly to the excessive moisture into the foundation problems. Proble can only be detected by an 24 hour shower pan test wa All accessible drains were s abnormalities were noted.	ystem appear to be PVC pip r 10 minutes. nd unable to inspect. Only v m are inspected. Plumbing p xcluded from this report. A le e instability of the supporting soils, thus weakening them, ems with the plumbing waste under slab plumbing leak tes s not completed.	be. All drains were isible and accessible pipes that are not eaking sewer pipe car soils by introducing resulting in e pipes under the slab st.	1
		✓ C	<ul> <li>Water Heating Equipment Energy Sources: Electric Capacity: 50 gallon Comments:</li> <li>The emergency drain part that exit the home are locat than six inches from the gextending drain lines.</li> <li>Image: Comparison of the second s</li></ul>	n and temperature / press ated to high. These lines s round for safety reasons.	hould be no more Recommend e of inspection but	5

D = Deficient

I = Inspected NI = Not Inspected

I NI NP D\*

• A electric water heater, located in the attic, provides domestic hot water to the home and was in operation at the time of inspection. According to the data plate, the water heater has a capacity of 50 gallons and was manufactured in September 2007. The capacity of the hot water system appears adequate for the normal needs of this size house.

**NP = Not Present** 

A water heater is equipped with a temperature/pressure relief valve. This is an important safety device that is required by most codes and should be tested annually. Appropriate discharge piping is installed on this device to direct the discharge from any blow-off to a safe location. The T&P valve was not tested at the time of inspection as property damage may occur.



 $\checkmark \square \square \checkmark$ 

D. Hydro-Massage Therapy Equipment Comments:

• There is no access to the motor. Recommend providing access.



• The spa tub would not shut off with the switch. I had to trip the GFCI for the tub to stop the motor. Recommend repair by qualified plumbing contractor.

I = Inspected NI = Not Inspected NP = Not Present D = Deficient

# I NI NP D\*

Spa tub motor was working , GFCI was tested. GFCI located in the water closet.



E. Other

# V. APPLIANCES

# A. Dishwasher

Comments:

• Dishwasher was operated in normal mode, run through a complete, normal cycle. Function and operation appear to be normal. Lower access panel not removed. At the time of the inspection the dishwasher did not leak.



- I = Inspected NI = Not Inspected NP = Not Present
- D = Deficient

# I NI NP D\*

# **B. Food Waste Disposers**

- Comments:
- Waste disposer is secure and appears to be in good condition. Disposer operates as designed. No problems found.



# C. Range Hood and Exhaust Systems

Comments:

• Kitchen range hood exhaust and light are in good condition and operate satisfactorily.



# Report Identification: 521091-986, 5841 Darling Street, B, Houston, TX 77007 I = Inspected NI = Not Inspected **NP = Not Present** D = Deficient I NI NP D\* D. Ranges, Cooktops, and Ovens Comments: Gas cook top and oven are in good condition. All burners on cook top were checked and oven set at 350, actual temperature was 353. No problems found. FLIR 301 E. Microwave Ovens Comments: Microwave oven is in good condition. It was tested by heating water and appears to function properly. Microwave not tested for radiation leak.

F. Mechanical Exhaust Vents and Bathroom Heaters

Mechanical exhaust vent fans appear to vent to the outside and operate

• The garage door is equipped with an electric garage door opener. It was operating at the time of the inspection and reversed when resistance was encountered. The opener should be tested regularly to be sure it stops or reverses when the door strikes an obstruction or when a person or object

Erick Scheuermann

REI 7-5 (05/04/2015)

passes beneath it while closing.

Comments:

satisfactorily.

Comments:

G. Garage Door Operators

Page 30 of 31

Report Identification: 521091-986, 5841	Darling Street, B, Houston, TX 77007
---	--------------------------------------

l = Inspected				NI = Not Inspected	NP = Not Present	D = Deficient		
I	NI	NP	D*					
				<ul> <li>H. Dryer Exhaust Systems Comments:</li> <li>Dryer vent appears to be</li> </ul>	functional. Vents to the outside	as required.		
				<ul> <li>I. Other Comments:</li> <li>Door bell was operating a</li> </ul>	at time of inspection.			
				v	I. OPTIONAL SYSTEMS			
				A. Landscape Irrigation (Sp	rinkler) Systems			
				B. Swimming Pools, Spas,	Hot Tubs and Equipment			
				C. Outbuildings				
				D. Private Water Wells				
				E. Private Sewage (Septic)	Systems			
V				<ul> <li>F. Other Comments:</li> <li>There are no carbon monoxide detectors present. It is highly recommended to install carbon monoxide detectors where gas appliances are being used.</li> </ul>				
				-	as located on the back side of the sappliances were tested at the bund.			
					and unable to inspect. Only visib om are inspected. gas pipes that om this report.			
				Main gas shut off at back binome	Cas meters at thare not identified	e street side		

