# PROPERTY INSPECTION REPORT BUYERS EYE HOME INSPECTION

Prepared For:	James Clarren				
			(Name of Client)		
Concerning:	13120 John Rey	nolds Road	Galveston, Texas	77554	
		(Address or Oth	er Identification of Inspec	ed Property)	
By:	<b>Kimble Nobles</b>	Lic. No. 6139	9 Revision 1		March 7, 2022
	(Name and License N	lumber of Inspect	tor)		(Date)

This property inspection report may include an inspection agreement (contract), addenda, and other information related to property conditions. If any item or comment is unclear, you should ask the inspector to clarify the findings. It is important that you carefully read ALL of this information.

This inspection is subject to the rules ("Rules") of the Texas Real Estate Commission ("TREC"), which can be found at www.trec.texas.gov.

The TREC Standards of Practice (Sections 535.227-535.233 of the Rules) are the minimum standards for inspections by TREClicensed inspectors. An inspection addresses only those components and conditions that are present, visible, and accessible at the time of the inspection. While there may be other parts, components or systems present, only those items specifically noted as being inspected were inspected. The inspector is NOT required to turn on decommissioned equipment, systems, utility services or apply an open flame or light a pilot to operate any appliance. The inspector is NOT required to climb over obstacles, move furnishings or stored items. The inspection report may address issues that are code-based or may refer to a particular code; however, this is NOT a code compliance inspection and does NOT verify compliance with manufacturer's installation instructions. The inspection does NOT imply insurability or warrantability of the structure or its components. Although some safety issues may be addressed in this report, this inspection is NOT a safety/code inspection, and the inspector is NOT required to identify all potential hazards.

In this report, the inspector shall indicate, by checking the appropriate boxes on the form, whether each item was inspected, not inspected, not present or deficient and explain the findings in the corresponding section in the body of the report form. The inspector must check the Deficient (D) box if a condition exists that adversely and materially affects the performance of a system or component or constitutes a hazard to life, limb or property as specified by the TREC Standards of Practice. General deficiencies include inoperability, material distress, water penetration, damage, deterioration, missing components, and unsuitable installation. Comments may be provided by the inspector whether or not an item is deemed deficient. The inspector is not required to prioritize or emphasize the importance of one deficiency over another.

Some items reported may be considered life-safety upgrades to the property. For more information, refer to Texas Real Estate Consumer Notice Concerning Recognized Hazards or Deficiencies below.

THIS PROPERTY INSPECTION IS NOT A TECHNICALLY EXHAUSTIVE INSPECTION OF THE STRUCTURE, SYSTEMS OR COMPONENTS. The inspection may not reveal all deficiencies. A real estate inspection helps to reduce some of the risk involved in purchasing a home, but it cannot eliminate these risks, nor can the inspection anticipate future events or changes in performance due to changes in use or occupancy. It is recommended that you obtain as much information as is available about this property, including any seller's disclosures, previous inspection reports, engineering reports, building/remodeling permits, and reports performed for or by relocation companies, municipal inspection departments, lenders, insurers, and appraisers. You should also attempt to determine whether repairs, renovation, remodeling, additions, or other such activities have taken place at this property. It is not the inspector's responsibility to confirm that information obtained from these sources is complete or accurate or that this inspection is consistent with the opinions expressed in previous or future reports.

ITEMS IDENTIFIED IN THE REPORT DO NOT OBLIGATE ANY PARTY TO MAKE REPAIRS OR TAKE OTHER ACTIONS, NOR IS THE PURCHASER REQUIRED TO REQUEST THAT THE SELLER TAKE ANY ACTION. When a deficiency is reported, it is the client's responsibility to obtain further evaluations and/or cost estimates from qualified service professionals. Any such follow-up should take place prior to the expiration of any time limitations such as option periods.

### Report Identification: 13120 John Reynolds Road Galveston, Texas 77554

Evaluations by qualified tradesmen may lead to the discovery of additional deficiencies which may involve additional repair costs. Failure to address deficiencies or comments noted in this report may lead to further damage of the structure or systems and add to the original repair costs. The inspector is not required to provide follow-up services to verify that proper repairs have been made.

Property conditions change with time and use. For example, mechanical devices can fail at any time, plumbing gaskets and seals may crack if the appliance or plumbing fixture is not used often, roof leaks can occur at any time regardless of the apparent condition of the roof, and the performance of the structure and the systems may change due to changes in use or occupancy, effects of weather, etc. These changes or repairs made to the structure after the inspection may render information contained herein obsolete or invalid. This report is provided for the specific benefit of the client named above and is based on observations at the time of the inspection. If you did not hire the inspector yourself, reliance on this report may provide incomplete or outdated information. Repairs, professional opinions or additional inspection reports may affect the meaning of the information in this report. It is recommended that you hire a licensed inspector to perform an inspection to meet your specific needs and to provide you with current information concerning this property.

#### TEXAS REAL ESTATE CONSUMER NOTICE CONCERNING HAZARDS OR DEFICIENCIES

Each year, Texans sustain property damage and are injured by accidents in the home. While some accidents may not be avoidable, many other accidents, injuries, and deaths may be avoided through the identification and repair of certain hazardous conditions. Examples of such hazards include:

- malfunctioning, improperly installed, or missing ground fault circuit protection (GFCI) devices for electrical receptacles in garages, bathrooms, kitchens, and exterior areas;
- malfunctioning arc fault protection (AFCI) devices;
- ordinary glass in locations where modern construction techniques call for safety glass;
- malfunctioning or lack of fire safety features such as smoke alarms, fire-rated doors in certain locations, and functional emergency escape and rescue openings in bedrooms;
- malfunctioning carbon monoxide alarms;
- excessive spacing between balusters on stairways and porches;
- improperly installed appliances;
- improperly installed or defective safety devices; and
- lack of electrical bonding and grounding.

To ensure that consumers are informed of hazards such as these, the Texas Real Estate Commission (TREC) has adopted Standards of Practice requiring licensed inspectors to report these conditions as "Deficient" when performing an inspection for a buyer or seller, if they can be reasonably determined.

These conditions may not have violated building codes or common practices at the time of the construction of the home, or they may have been "grandfathered" because they were present prior to the adoption of codes prohibiting such conditions. While the TREC Standards of Practice do not require inspectors to perform a code compliance inspection, TREC considers the potential for injury or property loss from the hazards addressed in the Standards of Practice to be significant enough to warrant this notice.

Contract forms developed by TREC for use by its real estate licensees also inform the buyer of the right to have the home inspected and can provide an option clause permitting the buyer to terminate the contract within a specified time. Neither the Standards of Practice nor the TREC contract forms require a seller to remedy conditions revealed by an inspection. The decision to correct a hazard or any deficiency identified in an inspection report is left to the parties to the contract for the sale or purchase of the home.

#### All references of item location are from the street facing the home.

Page 2

### Report Identification: 13120 John Reynolds Road Galveston, Texas 77554

Additional pages may be attached to this report. Read them very carefully. This report may not be complete without the attachments. If an item is present in the property but is not inspected, the "NI" column will be checked and an explanation is necessary. Comments may be provided by the

inl=Inspected. L

- Ν NP D
- NI=Not Inspected. NP=Not Present. **D=Deficiencies**

**Inspection Item** 

# I. STRUCTURAL SYSTEMS

Χ X A. Foundations (If all crawl space areas are not inspected, provide an explanation.) Comments (An opinion on performance is mandatory)

**Type of foundation: Buried Wood Pilings with a Concrete Grade Cap.** Many TDI certificates of compliance (7) WPI-8's was issued beginning 08/27/1990 to 04/27/2021. Appears the home was built in 1974. After inspection of visible edges of the grade cap for cracks or the lack of, corresponding cracks or tares in the cement based siding, level or unlevel floors, square and plumb doorjambs or the lack of, wall conditions, and structural condition. In this inspectors "opinion" the foundation appears to be functioning partially as intended for the inspection period. As a note the depth of the pilings is unknown. There are several pilings that have eroded at the grade cap (penetrations as deep as 50% into the wood). Deficient. There is a slight amount of settlement near the center of the building as well as the north center (there is also some added bracing). Deficient. A qualified piling company should inspect these areas and make necessary repairs. The concrete grade cap may develop small cracks in it. These cracks are caused by the racking of the home in the wind. This is a common regular and normal occurrence. The downstairs garage walls are the breakaway type and one flow through vent.

#### X

#### **B.** Grading and Drainage

Comments:

Appears to be functioning as intended for the inspection period. The yard appears to drain. The grounds are beach side (very little slope).

Re	eport Identific	ation: 1312	0 John Reynolds	s Road Galveston, Texas	77554	
=  	nspected, NI NP	NI=N	ot Inspected,	NP=Not Present, spection Item	D=Deficiencies	
<u>х</u>	Imspection item         Imspecticitem         Imspection item </th					
	compliance disclosure) and no spic mostly in th <u>qualified ro</u> composition appears thi would requi	WPI-8 was The compo der cracking a ne north section ofer should i n shingle cov is covering is ire pulling up	issued for the ento osition shingle roc at this time. The on. Deficient. The nspect these area vering last approx aging normally.	ction period. Deficient. A TD ire re-roof covering 04/27/20 of was inspected by drone. T roof covering has several torn here is also rusting edge shin as and make necessary repai imately 15 to 23 years in the The method of shingle attach destroying the adhesive bon	21 (the dates conflict the here is some gravel loss n and missing shingles igles. Deficient. <u>A</u> is. An average gulf coast area. It ment is unknown. It	

# X D. Roof Structure and Attic (If the attic is inaccessible, report the method used to inspect.) Comments:

The roof structure appears sound and appears to be functioning as intended for the inspection period. The roof structure was designed for 2X4 braces between joist and rafters. Purling braces were not used. Purling braces hold up the middle weight of the roof structure (there is little roof deflection). The attic is insulated (approximately 6 inches of bat insulation horizontally and appears <u>no</u> inches vertically). The attic vertical walls are not insulated in the attic. Deficient. The structure decking is <u>not</u> an energy reflective type. The attic space is not vented. Deficient. The attic could not be fully inspected. The upstairs washing machine was in the way of the attic entry.

# X Comments:

Appears to be functioning as intended for the inspection period. The interior drywall is in fair to good condition. There is some sign of foundation settlement (the home is 48 years old). There are several texture repairs and remodels over the years. Deficient. A TDI certificate of compliance WPI-8 was issued for alterations of exterior wall covers 1/18/2012. The exterior materials are cement based siding, and trim. There is some signs of foundation settlement in the cement based siding. Deficient. See information in the foundation section above.

#### Report Identification: 13120 John Reynolds Road Galveston, Texas 77554

I=Inspected,		ed,	NI=Not Inspected,	NP=Not Present,	<b>D=Deficiencies</b>
I	NI	NP	D	Inspection Item	
<u>X</u>		<u>x</u> 1	F. Ceilings and Floors Comments::		

Appears to be functioning as intended for the inspection period. There are several ceiling texture repairs over the years. There are no water stains at this time. There are is normal wear of the laminate flooring. There is some butt joint gaps, seam gap separation, and small amount of cupping of the wood laminate. Deficient. The sub flooring has some un-levelness.

## **<u>X</u> U <u>X</u>** G. Doors (Interior and Exterior)

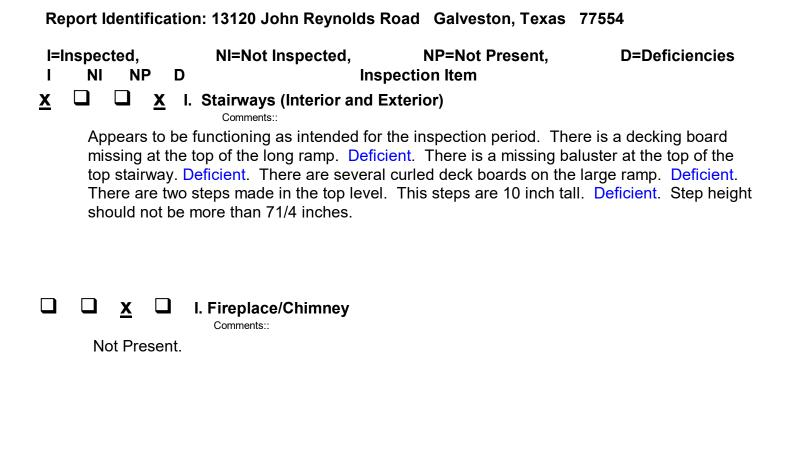
Comments::

Appears to be functioning as intended for the inspection period. The exterior patio doors (both levels) on the south side are in poor condition and need repair. Deficient. The first level utility closet door is damaged. Deficient. The 2<sup>nd</sup> level east bedroom closet door is damaged. Deficient.

## <u>X</u> I I <u>X</u> H. Windows

Comments::

Appears to be functioning as intended for the inspection period. A TDI certificate of compliance WPI-8 was issued for the windows replacements <u>03/16/2006</u>. The home is equipped with double pane glass. The bedroom windows are operational for the inspection period. The bedroom windows may be the only means of emergency egress. Check the windows at least once a year. The guides can be cleaned and lubed with a dry lubricant to keep them operating smoothly. There is a broken window downstairs westside north, and 1<sup>st</sup> living level west bathroom. Deficient. A damaged guide at the 2<sup>nd</sup> level east side window. Deficient. There are two windows fogged on the south deck. Deficient.



#### Χ Х J. Porches, Balconies, Decks, and Carports

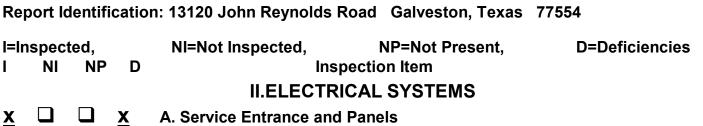
Comments::

Appears to be functioning as intended for the inspection period. Wooden decks should be treated with a water sealer as needed to preserve and prolong their life. All exterior cellulose materials (wood) are subject to age, pest, and weather. Damage of this type should be anticipated. The wood decking has several replaced boards and heavily weathered boards. Deficient. Repair or replace as needed. A regular cleaning and painting of all exterior surfaces will extend the life of these materials. The 1<sup>st</sup> level deck has several un-level areas. Deficient. There are some temporary braces were the newer and older decks meet on the west side. There are several gaps between deck boards greater than 1/4 inch. Deficient.



Comments:

Page 6



Comments:

Х

The electrical service panel is a Cutler Hammer 200-amp panel with disconnect in the panel and an General Electric 100-amp sub panel in the 2<sup>nd</sup> level. Copper wiring, correct breaker and wire sizing are present in the main panel. There are several neutral and ground wires are connected to the wrong buzz strips. Deficient. Appears to be functioning as intended for the inspection period. AFCI breakers are not installed. Deficient. <u>This home was</u> <u>constructed well before this code was established</u>. See note below. The sub panel was not opened as it was sealed shut with caulk and paint. Deficient. There are two knockout covers missing at the General Electric sub panel. Deficient. The main J-box at the meter is heavily rusted and the top conduit is broken and leaks rain water in it. Deficient. The conduit from the main J-box is not connected into the wall. Deficient. A qualified electrician should trouble shoot this system and make necessary repairs.

ARC-fault (AFCI) devices for electrical receptacles in family rooms, dining rooms, living rooms, parlors, libraries, dens, bedrooms, sunrooms, recreations rooms, closets, hallways, or similar rooms or areas are required by the NEC beginning in August of 2008 until present.

B. Branch Circuits - Connected Devices and Fixtures (Report as in need of repair the lack of ground fault circuit protection and arc-fault protection where required.): Comments:
 Not all of the required GFCI protection is in place and functioning as intended. Deficient. The kitchen counter tops (up and down) are not GFCI protected correctly. Deficient. The downstairs GFCI receptacles are loose in the wall and no GFCI in the work bench. Deficient. There is a receptacle of the wall at the 1<sup>st</sup> level west bedroom. Deficient. A qualified electrician should trouble shoot this system and make necessary repairs. See note below for the correct location of GFCI protection.

Ground fault circuit protection is now required on all exterior receptacles, receptacles in garages, receptacles serving kitchen counter tops, and receptacles in bathrooms or that are within 6 feet of open water sources.

and cooling equipment are unpredictable and should have regular preventive check ups by a qualified HVAC technician.

# X

### **X** B. Cooling Equipment:

Type and Energy Source: Comments:

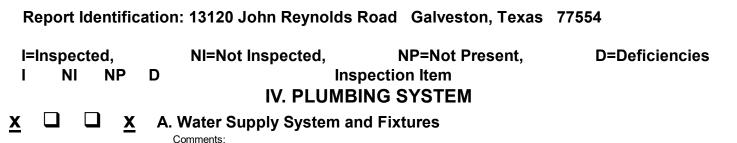
An electric 3.0 (mfg 4/2020) and 3.5 (mfg 5/2018 / evaporator old)-ton central cooling system. Appears functioning as intended for the inspection period. The upstairs cooling unit recorded a 32-degree differential. The downstairs cooling unit recorded a 29.9-degree differential. The filter are plugged and bypassing. Deficient. The evaporator coils are dirty. Deficient. A qualified HVAC technician should **trouble shoot this system and make all necessary repairs**. Cooling and heating equipment are unpredictable and should have regular preventive check ups by a qualified HVAC technician. The day of inspection was cool - A/C units are designed to operate in warm conditions. This can and does effect A/C performance.

# <u>X</u> **D** <u>X</u> C. Ducts and Vents

Comments:

Appears to be functioning as intended for the inspection period. This home is equipped with ridged pipe ductwork covered with insulation

This home is equipped with flex ductwork. This ductwork is resting on top of the ceiling joist in the attic. This is not the preferred method. Deficient. Ductwork that is not hung can have flow and condensate problems.



Appears to be functioning as intended for the inspection period. Water pressure appears normal. All fixtures operated correctly. The exterior faucets are not equipped with back flow devices. Deficient. Simply install backflow devices for exterior hose bibs. The home is equipped with plastic CPVC pipe. The location of the water meter is front. The location of the main water shut off is piling on the east side. The static water pressure is 48 psig., on the day of inspection. The 1<sup>st</sup> level bathroom plumping fixture pulls out the wall. Deficient.

# X 🛛 🖓 🕒 B. Drains, Wastes, Vents

Comments:

Appears to be functioning as intended for the inspection period. No assessment can be made of the condition of the drains from the home to the drain system.

## <u>X</u> **D** <u>X</u> C. Water Heating Equipment

Comments: (Report as in need of repair those conditions specifically listed as recognized hazards by TREC rules.) Energy Source:

An electric 50-gallon water heater (mfg 4/2008). Functioning as intended for the inspection period. The unit recorded a 129-degree temperature at the kitchen sink. Deficient. **Water temperatures over 125°F can cause severe burns instantly or death from scalds.** Children, the disabled and the elderly are at the highest risk of being scalded. See the instruction manual before setting the temperature on the water heater. Feel the water before bathing or showering. Temperature limiting valves are available. Monitor temperature and **Adjust water heater thermostat accordingly**. Check your owner's manual for information. The safety valve piping not connected. Deficient.

Rep	ort Id	entifi	catio	n: 13120 John Reynolds F	Road Galveston, Texas	77554
l=Ins	spect	ed,		NI=Not Inspected,	NP=Not Present,	D=Deficiencies
I	ΝΙ	NP	D	Insp	pection Item	
		<u>X</u>		D. Hydro-Therapy Equipr Comments:	nent	
	No	ot Pre	sent.			

# **V. APPLIANCES**

## <u>X</u> **D** <u>X</u> A. Dishwasher

Comments:

Both functioning as intended for the inspection period. Both dishwashers drain hose must be raised to the highpoint under the kitchen sink (creating an anti siphon loop) to avoid dirty water from the sink from siphoning back into the dishwasher. Deficient. Simply create a siphon loop.

Χ

#### **B. Food Waste Disposer**

Comments: Appears to be functioning as intended for the inspection period.

# X I X C. Range Hood Vent and Exhaust System

Comments:

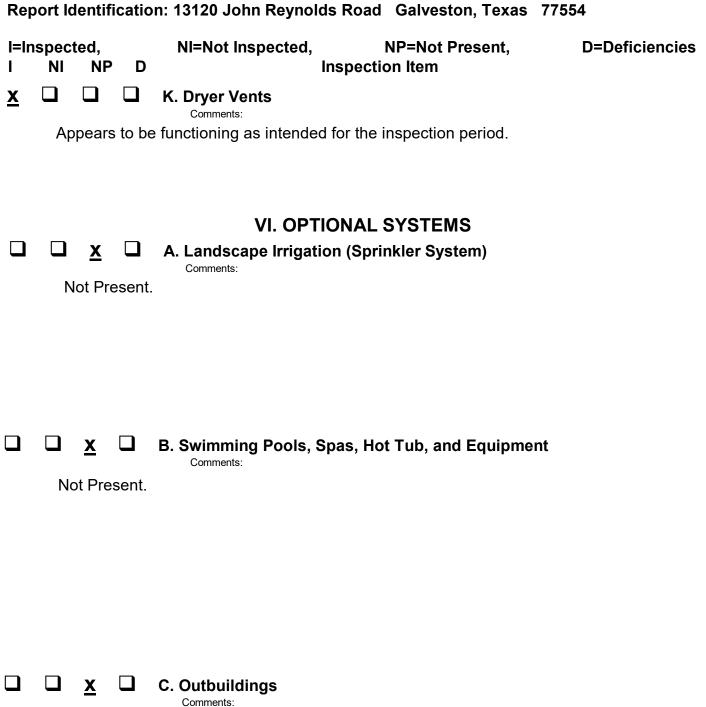
The upstairs range hood is not functioning as the microwave is not functioning. Deficient. The downstairs vent hood is an external air vent. Both of the metal vent covers are heavily rusted and are the wrong cover. Deficient.

#### 

Comments:

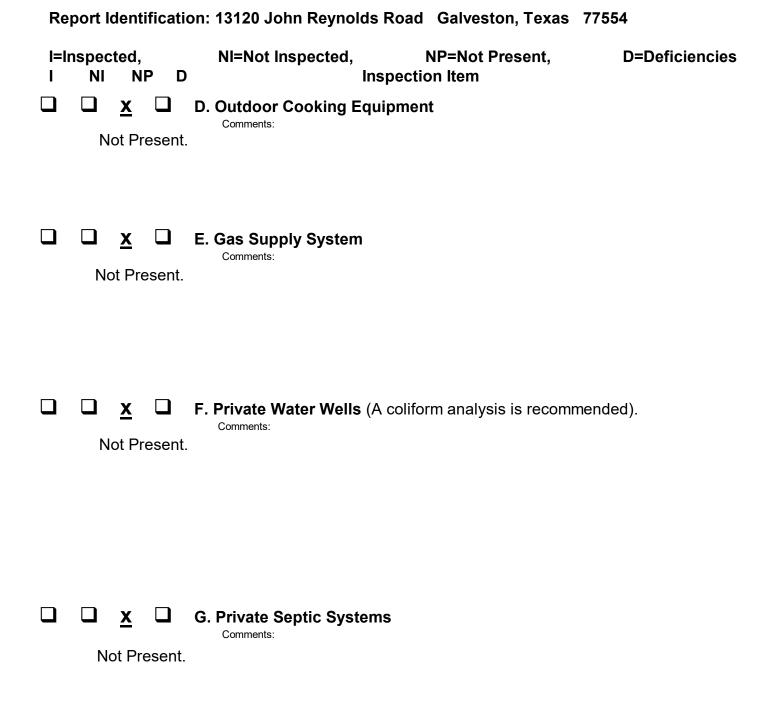
Both ranges appear to be functioning as intended for the inspection period. The electric ranges operated within limits. One of the upstairs burners is not functioning. Deficient. The units are not equipped with an anti-tip device. Deficient. This devices keep the range from tipping over when the door is down.

Rep	oort lo	lentific	catio	n: 13120 John Reynolds Road	Galveston, Texas	77554
l=Ir I	ispec <sup>.</sup> NI	ted, NP	D	NI=Not Inspected, Inspectio	NP=Not Present, on Item	<b>D=Deficiencies</b>
<u>X</u>			<u>x</u> e	E. Microwave Cooking Equipm	ent	
				Comments: e upstairs is not functioning as rs kitchen does not have a built-i	· · · · ·	ection period. Deficient.
	D No	<b>⊻</b> ot Pres		F. Trash Compactor Comments:		
X			X G	. Bathroom Exhaust Fans and	/or Hostors	
<u>~</u>		e upsta	airs ai	Comments: nd downstairs on the north side a od. Deficient.		intended for the
	No	<b>⊻</b> ot Pres	Dent.	I. Garage Door Operators Comments:		
	<b>D</b> No	<b>⊻</b> t Prese		J. Door Bell and Chimes Comments:		



Not Present.

Page 12



Rep	oort le	dentif	icatio	n: 13120 John Reynolds Road Galveston, Texas 77554
l=in I	ISPEC NI D N	NP <u>X</u>	<b>D</b> D esent.	NI=Not Inspected, Inspection ItemNP=Not Present, Inspection ItemD=DeficienciesH. Whole House Vacuum Systems Comments:Comments:D=Deficiencies
X				L. Other Built-in Appliances Comments: nachines, electric dryers, and refrigerators operated within limits. Appears to as intended for the inspection period.
		X		H. Other Comments:
X	di Tł de <b>T</b> o ar up	d not ne foll etectic oday' nd adj o, and	ctionin functio owing on in th <b>s stan</b> oining all ac	<ul> <li>Fire Protection Equipment Comments: g as intended for the inspection period. Deficient. A couple of the detectors n. See note below.</li> <li>should be a guide for the placement of smoke (at a minimum battery powered) e home. (Homes with little or no protection).</li> <li>dard for new construction: Smoke alarms are now required in all bed rooms hallways and living space, being connected to house wiring, with battery back- ivating when one activates. It is also suggested that a carbon monoxide installed in homes equipped with gas appliances.</li> </ul>

### ADDITIONAL INFORMATION PROVIDED BY INSPECTOR

Any additional information that has been provided with this inspection report and intended to be part of the inspection report should be kept for future reference.

The inspection report is intended to be in compliance with the Standards of Practice for Real Estate Inspectors in the state of Texas. The Inspector is not responsible to exceed these Standards in any way. You may obtain a copy of the Standards of Practice from the Texas Real Estate Commission @ 800-250-8732.

Buyers Eye Home Inspection recommends that professionally trained contractors complete all repairs listed in the inspection report prior to closing. It is possible that in the process of repair, Items may be discovered that where not visible or apparent to the inspector.

If you have any problems or concerns with the Inspection Report. Please contact Buyers Eye Home Inspections @ 281-639-4318 as soon as possible.

APPROVED BY THE TEXAS REAL ESTATE COMMISSION (TREC) P.O. BOX 12188, AUSTIN, TX 78711-2188

# TEXAS REAL ESTATE CONSUMER NOTICE CONCERNING HAZARDS OR DEFICIENCIES

Each year, Texans sustain property damage and are injured by accidents in the home. While some accidents may not be avoidable, many other accidents, injuries, and deaths may be avoided through the identification and repair of certain hazardous conditions. Examples of such hazards include:

- malfunctioning, improperly installed, or missing ground fault circuit protection (GFCI) devices for electrical receptacles in garages, bathrooms, kitchens, and exterior areas;
- malfunctioning arc fault protection (AFCI) devices;
- ordinary glass in locations where modern construction techniques call for safety glass;
- malfunctioning or lack of fire safety features such as smoke alarms, fire-rated doors in certain locations, and functional emergency escape and rescue openings in bedrooms;
- malfunctioning carbon monoxide alarms;
- excessive spacing between balusters on stairways and porches;
- improperly installed appliances;
- improperly installed or defective safety devices; and
- lack of electrical bonding and grounding.

To ensure that consumers are informed of hazards such as these, the Texas Real Estate Commission (TREC) has adopted Standards of Practice requiring licensed inspectors to report these conditions as "Deficient" when performing an inspection for a buyer or seller, if they can be reasonably determined.

These conditions may not have violated building codes or common practices at the time of the construction of the home, or they may have been "grandfathered" because they were present prior to the adoption of codes prohibiting such conditions. While the TREC Standards of Practice do not require inspectors to perform a code compliance inspection, TREC considers the potential for injury or property loss from the hazards addressed in the Standards of Practice to be significant enough to warrant this notice.

Contract forms developed by TREC for use by its real estate licensees also inform the buyer of the right to have the home inspected and can provide an option clause permitting the buyer to terminate the contract within a specified time. Neither the Standards of Practice nor the TREC contract forms requires a seller to remedy conditions revealed by an inspection. The decision to correct a hazard or any deficiency identified in an inspection report is left to the parties to the contract for the sale or purchase of the home.





This form has been approved by the Texas Real Estate Commission for voluntary use by its licensees. Copies of TREC rules governing real estate brokers, salesperson and real estate inspectors are available from TREC. Texas Real Estate Commission, P.O. Box 12188, Austin, TX 78711-2188, 512-936-3000 (http://www.trec.texas.gov)



Piling erosion.



Extra bracing.



Piling erosion.



Damaged roofing.

TREC Form No. OP-I



Piling bracing.



Damaged roofing.







Sample texture repair.



Damage closet door.



Broken door.







Flooring gaps sample.



Damaged patio doors.



Broken window.



No insulated attic vertical walls.



Patio doors in poor and needing repair.



Damaged patio doors.



Fogged window.



Fogged glass.



Missing deck step board.



Un-level decking.



Temporary bracing under the deck.



#### Broken glass.



Broken baluster.



Hazardous riser height steps.



Wide gaps between of deck boards.

Broken guide.



Missing baluster.



Un-level deck.





Incorrect wires on buzz bar.



Sub panel stuck to the wall.



Broken conduit.



No GFCI protection.



Incorrect wires on buzz bar.



Missing knockouts.



Conduit loose at the wall.



Loose receptacle in the wall.



No AFCI breakers.



Heavy rust a meter panel.



GFCI receptacle not tripping.



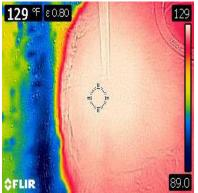
Loose GFCI receptacle in the wall.



Both of the filters bypassing.



Ductwork not tied to the structure.



Very hot water.



Not functioning.



Evaporator coils dirty.



Missing back flow devices.



Missing safety valve piping.



External vent.





Fixture piping loose in the wall.



Not anti-tip device.



Vents rusting.



Bath vents not functioning.