
Chappell HIII







COMPASS

# Location



Located just a 2-minute drive from downtown Chappell Hill... sits this premier community. Washington County is known for much history as being the "Birthplace of Texas". It's a very convenient community on the East side of Washington County and right off of US 290. Only 1 hour from Houston, 45 minutes to College Station, 10 minutest to Brenham, 1 hour and 45 minutes to Austin.









## About

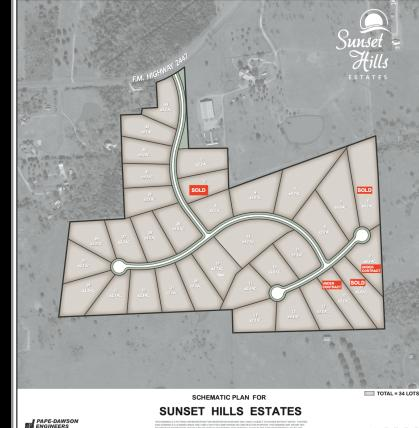
## About

**Discover Sunset Hills Estates**, just a 2-minute drive from downtown Chappell Hill. This enchanting community offers 34 exclusive homesites nestled in rolling hills with stunning sunsets & ancient hardwoods. Estate lots range from 2-4 acres, some with a serene stocked pond. Located 1 mile east of Chappell Hill on FM 2447, Sunset Hill Estates provides both convenience & tranguility. Providing underground electric, fiber optic internet & low taxes. There's a 2,500 sqft. min home size & no build timeline. Breathtaking topography with rolling hills, pecans & native wildlife. Chappell Hill offers history in the shops, restaurants, a wine bar, icehouse, & wineries. Overlooking some of the most iconic ranches in the country, this community has been designed for each lot to provide an exquisite homesite & the privacy of outdoors. You don't want to miss this one. The best lots are starting to sell!



#### **Amenities/Features**

- 34 Scenic Lots Ranging From 1.65 to Over 4 Acres
- Light Restrictions
- Low Taxes
- Convenient to Houston and US 290.
- Underground Utilities
- Low HOA Dues
- Fiber Optics for High Speed Internet
- Central Mail System
- County Spec Roads and
  Drainage
- Walking Distance to Historic
   Downtown Chappell Hill
- Brenham ISD
- Less than an Hour to Downtown Houston
- No Start Time to Build
- Min. Square Feet 2500



SUBJECT FILLES ESTATES

n <u>\* \* \*</u>



## **Pricing Sheet**





#### PRICING SHEET Sunset Hills Estates

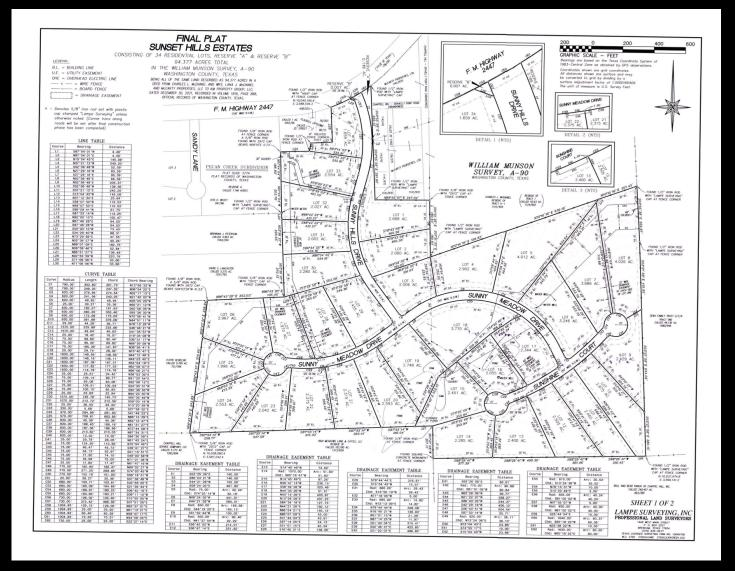
LOT	AREA	PRICE	NOTES
1	2.668	\$ 277,466.00	
2	2.06	\$ 216,970.00	PENDING
3	2.006	\$ 211,597.00	
4	2.902	\$ 300,749.00	
5	4.012	\$ 411,194.00	
6	3.246	\$ 334,977.00	
7	3.686	\$ 378,757.00	
8	4.026	\$ 412,587.00	SOLD
9	2.429	\$ 253,686.00	PENDING
10	2.675	\$ 278,163.00	SOLD
11	2.46	\$ 256,770.00	
12	2.505	\$ 261,248.00	
13	2.4	\$ 250,800.00	
14	2.285	\$ 239,358.00	
15	2.451	\$ 255,875.00	
16	2.055	\$ 216,473.00	
17	2.344	\$ 245,228.00	
18	3.77	\$ 387,115.00	
19	2.748	\$ 285,426.00	
20	2.593	\$ 270,004.00	
21	2.315	\$ 242,343.00	
22	2.375	\$ 248,313.00	
23	2.042	\$ 215,179.00	
24	2.553	\$ 266,023.00	
25	1.996	\$ 210,602.00	
26	2.967	\$ 307,217.00	
27	1.97	\$ 208,015.00	
28	2.413	\$ 252,094.00	
29	2.455	\$ 256,273.00	
30	2.28	\$ 238,860.00	
31	2.002	\$ 211,199.00	
32	2.027	\$ 213,687.00	
33	2.554	\$ 266,123.00	
34	1.659	\$ 177,071.00	

\*Pricing subject to change. Verify current prices with Listing Broker.











## **EXCLUSIVELY LISTED BY**











Tonya Currie

REALTOR® M: 281.507.4808 tonya.currie@compass.com



**Rick Doak** 

REALTOR® M: 979.551.0025 rick.doak@compass.com

Compass is a licensed real estate broker. All material is intended for informational purposes only and is compiled from sources deemed reliable but is subject to errors, omissions, changes in price, condition, sale, or withdrawal without notice. No statement is made as to the accuracy of any description or measurements (including square footage). This is not intended to solicit property already listed. No financial or legal advice provided. Equal Housing Opportunity. Photos may be virtually staged or digitally enhanced and may not reflect actual property conditions.