

713-730-3151

www.a-actionhouston.com

Info@aactionhouston.com



INSPECTED FOR

Bridget Matthews 16015 Sunbeam River Dr. Houston, TX 77084

November 20, 2023



PROPERTY INSPECTION REPORT FORM

Bridget Matthews	<u>11/20/2023</u>
Name of Client	Date of Inspection
16015 Sunbeam River Dr., Houston, TX 77084 Address of Inspected Property	
Joshua Donaho	23369
Name of Inspector	TREC License #
Name of Sponsor (if applicable)	TREC License #

PURPOSE OF INSPECTION

A real estate inspection is a visual survey of a structure and a basic performance evaluation of the systems and components of a building. It provides information regarding the general condition of a residence at the time the inspection was conducted. *It is important* that you carefully read ALL of this information. Ask the inspector to clarify any items or comments that are unclear.

RESPONSIBILITY OF THE INSPECTOR

This inspection is governed by the Texas Real Estate Commission (TREC) Standards of Practice (SOPs), which dictates the minimum requirements for a real estate inspection.

The inspector IS required to:

- use this Property Inspection Report form for the inspection;
- inspect only those components and conditions that are present, visible, and accessible at the time of the inspection;
- indicate whether each item was inspected, not inspected, or not present;
- indicate an item as Deficient (D) if a condition exists that adversely and materially affects the performance of a system or component **OR** constitutes a hazard to life, limb or property as specified by the SOPs; and
- explain the inspector's findings in the corresponding section in the body of the report form.

The inspector IS NOT required to:

- identify all potential hazards;
- turn on decommissioned equipment, systems, utilities, or apply an open flame or light a pilot to operate any appliance;
- climb over obstacles, move furnishings or stored items;
- prioritize or emphasize the importance of one deficiency over another;
- provide follow-up services to verify that proper repairs have been made; or
- inspect system or component listed under the optional section of the SOPs (22 TAC 535.233).

RESPONSIBILITY OF THE CLIENT

While items identified as Deficient (D) in an inspection report DO NOT obligate any party to make repairs or take other actions, in the event that any further evaluations are needed, it is the responsibility of the client to obtain further evaluations and/or cost estimates from qualified service professionals regarding any items reported as Deficient (D). It is recommended that any further evaluations and/or cost estimates take place prior to the expiration of any contractual time limitations, such as option periods.

Please Note: Evaluations performed by service professionals in response to items reported as Deficient (D) on the report may lead to the discovery of additional deficiencies that were not present, visible, or accessible at the time of the inspection. Any repairs made after the date of the inspection may render information contained in this report obsolete or invalid.

REPORT LIMITATIONS

This report is provided for the benefit of the named client and is based on observations made by the named inspector on the date the inspection was performed (indicated above).

ONLY those items specifically noted as being inspected on the report were inspected.

This inspection IS NOT:

- a technically exhaustive inspection of the structure, its systems, or its components and may not reveal all deficiencies;
- an inspection to verify compliance with any building codes;
- an inspection to verify compliance with manufacturer's installation instructions for any system or component and DOES NOT imply insurability or warrantability of the structure or its components.

NOTICE CONCERNING HAZARDOUS CONDITIONS, DEFICIENCIES, AND CONTRACTUAL AGREEMENTS

Conditions may be present in your home that did not violate building codes or common practices in effect when the home was constructed but are considered hazardous by today's standards. Such conditions that were part of the home prior to the adoption of any current codes prohibiting them may not be required to be updated to meet current code requirements. However, if it can be reasonably determined that they are present at the time of the inspection, the potential for injury or property loss from these conditions is significant enough to require inspectors to report them as Deficient (D). Examples of such hazardous conditions include:

- malfunctioning, improperly installed or missing ground fault circuit protection (GFCI) devices and arc-fault devices;
- ordinary glass in locations where modern construction techniques call for safety glass;
- malfunctioning or lack of fire safety features such as, smoke alarms, fire-rated doors in certain locations, and functional emergency escape and rescue openings in bedrooms;
- malfunctioning carbon monoxide alarms;
- excessive spacing between balusters on stairways and porches;
- improperly installed appliances;
- improperly installed or defective safety devices;
- lack of electrical bonding and grounding; and
- lack of bonding on gas piping, including corrugated stainless steel tubing (CSST).

Please Note: items identified as Deficient (D) in an inspection report DO NOT obligate any party to make repairs or take other actions. The decision to correct a hazard or any deficiency identified in an inspection report is left up to the parties to the contract for the sale or purchase of the home.

This property inspection report may include an inspection agreement (contract), addenda, and other information related to property conditions.

INFORMATION INCLUDED UNDER "ADDITIONAL INFORMATION PROVIDED BY INSPECTOR", OR PROVIDED AS AN ATTACHMENT WITH THE STANDARD FORM, IS NOT REQUIRED BY THE COMMISSION AND MAY CONTAIN CONTRACTUAL TERMS BETWEEN THE INSPECTOR AND YOU, AS THE CLIENT. THE COMMISSION DOES NOT REGULATE CONTRACTUAL TERMS BETWEEN PARTIES. IF YOU DO NOT UNDERSTAND THE EFFECT OF ANY CONTRACTUAL TERM CONTAINED IN THIS SECTION OR ANY ATTACHMENTS, CONSULT AN ATTORNEY.

Inspection Time In: <u>8:45 am</u> Time Out: <u>12 pm</u> Property was: Occupied Building Orientation (For Purpose Of This Report Front Faces): North Weather Conditions During Inspection: Cloudy Overcast & Raining Outside Temperature During Inspection: <u>60 ° to 70 ° Degrees</u> Parties Present at Inspection: No other parties present during inspection.

THIS REPORT IS PAID AND PREPARED FOR THE EXCLUSIVE USE BY Bridget Matthews. THIS COPYRIGHTED REPORT IS NOT VALID WITHOUT THE SIGNED INSPECTION AGREEMENT. THIS REPORT IS NOT TRANSFERABLE FROM CLIENT NAMED ABOVE.

SCOPE OF INSPECTION

These standards of practice define the minimum levels of inspection required for substantially completed residential improvements to real property up to four dwelling units. A real estate inspection is a non-technically exhaustive, limited visual survey and basic performance evaluation of the systems and components of a building using normal controls and does not require the use of specialized equipment or procedures. The purpose of the inspection is to provide the client with information regarding the general condition of the residence at the time of inspection. The inspector may provide a higher level of inspection performance than required by these standards of practice and may inspect components and systems in addition to those described by the standards of practice.

GENERAL LIMITATIONS

The inspector is not required to:

(A) inspect:

- (i) items other than those listed within these standards of practice;
- (ii) elevators;
- (iii) detached buildings, decks, docks, fences, or waterfront structures or equipment;
- (iv) anything buried, hidden, latent, or concealed;
- (v) sub-surface drainage systems;
- (vi) automated or programmable control systems, automatic shut-off, photoelectric sensors, timers, clocks, metering devices, signal lights, lightning arrestor system, remote controls, security or data distribution systems, solar panels, outdoor kitchens, gas grills (built-in or free standing), refrigerators (built-in or free standing), wine coolers, ice makers or smart home automation components; or
- (vii) concrete flatwork such as; driveways, sidewalks, walkways, paving stones or patios;

(B) report:

- (i) past repairs that appear to be effective and workmanlike except as specifically required by these standards;
- (ii) cosmetic or aesthetic conditions; or
- (iii) wear and tear from ordinary use;

(C) determine:

- (i) insurability, warrantability, suitability, adequacy, compatibility, capacity, reliability, marketability, operating costs, recalls, counterfeit products, product lawsuits, life expectancy, age, energy efficiency, vapor barriers, thermostatic performance, compliance with any code, listing, testing or protocol authority, utility sources, or manufacturer or regulatory requirements except as specifically required by these standards;
- (ii) the presence or absence of pests, termites, or other wood-destroying insects or organisms;
- (iii) the presence, absence, or risk of asbestos, lead-based paint, MOLD, mildew, corrosive or contaminated drywall "Chinese Drywall" or any other environmental hazard, environmental pathogen, carcinogen, toxin, mycotoxin, pollutant, fungal presence or activity, or poison;
- (iv) types of wood or preservative treatment and fastener compatibility; or
- (v) the cause or source of a conditions;

(D) anticipate future events or conditions, including but not limited to:

- (i) decay, deterioration, or damage that may occur after the inspection;
- (ii) deficiencies from abuse, misuse or lack of use;
- (iii) changes in performance of any component or system due to changes in use or occupancy;
- (iv) the consequences of the inspection or its effects on current or future buyers and sellers;
- (v) common household accidents, personal injury, or death;
- (vi) the presence of water penetrations; or
- (vii) future performance of any item;
- (E) operate shut-off, safety, stop, pressure or pressure-regulating valves or items requiring the use of codes, keys, combinations, or

Page 3 of 64

This confidential report is prepared exclusively for Bridget Matthews on 11/20/2023.

© A-Action 713-730-3151 www.A-ActionHouston.com

REI 7-6 (8/9/21) Promulgated by the Texas Real Estate Commission • (512) 936-3000 • <u>www.trec.texas.gov</u>

similar devices;

(F) designate conditions as safe;

(G) recommend or provide engineering, architectural, appraisal, mitigation, physical surveying, realty, or other specialist services;

- (H) review historical records, installation instructions, repair plans, cost estimates, disclosure documents, or other reports;
- (I) verify sizing, efficiency, or adequacy of the ground surface drainage system;
- (J) verify sizing, efficiency, or adequacy of the gutter and downspout system;

(K) operate recirculation or sump pumps;

- (L) remedy conditions preventing inspection of any item;
- (M) apply open flame or light a pilot to operate any appliance;
- (N) turn on decommissioned equipment, systems or utility services; or
- (O) provide repair cost estimates, recommendations, or re-inspection services.

THE CLIENT, BY ACCEPTING THIS PROPERTY INSPECTION REPORT OR RELYING UPON IT IN ANY WAY, EXPRESSLY AGREES TO THE <u>SCOPE OF INSPECTION</u>, <u>GENERAL LIMITATIONS</u> AND <u>INSPECTION</u> <u>AGREEMENT</u> INCLUDED IN THIS INSPECTION REPORT.

This inspection report is made for the sole purpose of assisting the purchaser to determine his and/or her own opinion of feasibility of purchasing the inspected property and does not warrant or guarantee all defects to be found. If you have any questions or are unclear regarding our findings, please call our office prior to the expiration of any time limitations such as option periods.

This report contains technical information. If you were not present during this inspection, please call the office to arrange for a consultation with your inspector. If you choose not to consult with the inspector, this inspection company cannot be held liable for your understanding or misunderstanding of the reports content.

The contents of this report are for the sole use of the client named above and no other person or party may rely on this report for any reason or purpose whatsoever without the prior written consent of the inspector who authored the report. Any person or party who chooses to rely on this report for any reason or purpose whatsoever without the express written consent of the inspector does so at their own risk and by doing so without the prior written consent of the inspector waives any claim of error or deficiency in this report.

This report is not intended to be used for determining insurability or warrantability of the structure and may not conform to the Texas Department of Insurance guidelines for property insurability. *This report is not to be used by or for any property and/or home warranty company.*

The digital pictures within this report are a representative sample of inaccessible areas, deficiencies or damages in place and should not be considered to show all of the inaccessible areas, deficiencies or damages observed. There will be inaccessible areas, deficiencies or damages not represented with digital imaging.

I=Inspected	NI=Not Inspected	NP=Not Present	D=Deficient
I NI NP D			
	I.	STRUCTURAL S	SYSTEMS
	A. Foundations <i>Type of Foundation(s)</i> : Slab <i>Comments</i> :	on Ground	
	inspection. I did not observe performance or significant de	n appears to be providing any apparent evidence th eficiencies in the foundati	a adequate support for the structure at the time of this at would indicate the presence of adverse ion. The interior and exterior stress indicators showed he foundation to contain no significant unlevelness.
	information pertaining to the visual survey of the accessibl Opinions are based on genera	structural integrity of the le general conditions and al observations made with essed are one of apparent	the inspector was not provided with any historical e inspected real property. This is a limited cursory and circumstances present at the time of this inspection. nout the use of specialized tools or procedures. conditions and not of absolute fact and are only good
	movement typical to this regination failure of the foundation. <i>The engineering report or evaluation</i> for the second seco	tion, at the time of the insp the Inspector is not a struct tion and should not be con- this report, or if you wan	oviding adequate support for the structure or having pection. This does not guarantee the future life or stural engineer. This inspection is not an onsidered one, either expressed or implied. If any t further evaluation, you should consider an
	B. Grading and Drainage <i>Comments</i> :		
	Grading & Drainage All components were found t	to be performing and in sa	atisfactory condition on the day of the inspection.

Notice: There is an underground and/or surface drainage system in place. The inspector cannot and will not be able to verify the operation, sizing, efficiency or adequacy of the underground and/or surface drainage system. If there are any questions or concerns with this system or the effectiveness of the system, you should consult with the current owner or the appropriate specialist related to this type of system.



 Page 5 of 64

 This confidential report is prepared exclusively for Bridget Matthews on 11/20/2023.

 © A-Action
 713-730-3151
 www.A-ActionHouston.com

 REI 7-6 (8/9/21)
 Promulgated by the Texas Real Estate Commission • (512) 936-3000 • www.trec.texas.gov

I=Inspected	NI=Not Inspected	NP=Not Present	D=Deficient	
I NI NP D				
$\blacksquare \square \square \blacksquare$	C. Roof Covering Material Type(s) of Roof Covering			

Type(s) of Roof Covering: Compositi *Viewed From*: Drone *Comments*:

Roof Covering

You are strongly encouraged to have a properly certified roofing contractor to physically inspect the roof, prior to the expiration of any time limitations such as option or warranty periods, to fully evaluate the condition of the roofing material. The observation made to support the rendering of this opinion are listed but not limited to the following:

- One or more of the ridge cap shingles were observed to be damaged.
- The composition roofing material has experienced granular loss in various locations throughout the roof.

Note: The inspector inspected the roof with a drone due to the height and structure type. The drone will help identify major issues but cannot detect the smaller deficiencies that can be identified by walking the structure.

Note: Due to the limited nature of a general home inspection, it is possible that additional deficiencies will be discovered by a licensed technician. It is recommended to have the system serviced prior to the expiration of any option/warranty period.



 Page 6 of 64

 This confidential report is prepared exclusively for Bridget Matthews on 11/20/2023.

 © A-Action
 713-730-3151
 www.A-ActionHouston.com

 REI 7-6 (8/9/21)
 Promulgated by the Texas Real Estate Commission • (512) 936-3000 • www.trec.texas.gov

I=Inspected	NI=Not Inspected	NP=Not Present	D=Deficient	
I NI NP D				




 Page 7 of 64

 This confidential report is prepared exclusively for Bridget Matthews on 11/20/2023.

 © A-Action
 713-730-3151
 www.A-ActionHouston.com

 REI 7-6 (8/9/21)
 Promulgated by the Texas Real Estate Commission • (512) 936-3000 • www.trec.texas.gov

I=Inspected	NI=Not Inspected	NP=Not Present	D=Deficient	
I NI NP D				



 Page 8 of 64

 This confidential report is prepared exclusively for Bridget Matthews on 11/20/2023.

 © A-Action
 713-730-3151
 www.A-ActionHouston.com

 REI 7-6 (8/9/21)
 Promulgated by the Texas Real Estate Commission • (512) 936-3000 • www.trec.texas.gov

I=Inspected	NI=Not Inspected	NP=Not Present	D=Deficient	
I NI NP D				

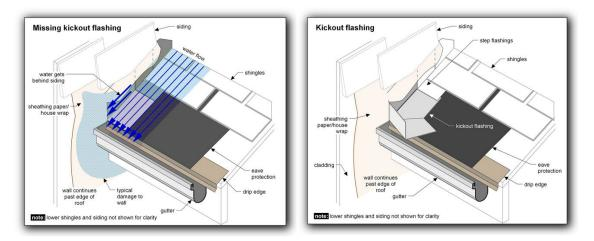






Flashing Details

- Some of the metal flashing details were observed to be rusted.
- It is recommended to paint the flashing details to prevent rust and/or UV damage.
- There was no kickout flashing details observed at the lower bottom edge of the roof line interface and the sidewall that continues past the edge of the roof. The lack of this kickout flashing could allow water to penetrate at these points.



 Page 9 of 64


 This confidential report is prepared exclusively for Bridget Matthews on 11/20/2023.

 © A-Action
 713-730-3151
 www.A-ActionHouston.com

 REI 7-6 (8/9/21)
 Promulgated by the Texas Real Estate Commission • (512) 936-3000 • www.trec.texas.gov

I=Inspected	NI=Not Inspected	NP=Not Present	D=Deficient	
I NI NP D				

Note: The inspector inspected the roof with a drone due to the height and structure type. The drone will help identify major issues but cannot detect the smaller deficiencies that can be identified by walking the structure.



 Page 10 of 64

 This confidential report is prepared exclusively for Bridget Matthews on 11/20/2023.

 © A-Action
 713-730-3151
 www.A-ActionHouston.com

 REI 7-6 (8/9/21)
 Promulgated by the Texas Real Estate Commission • (512) 936-3000 • www.trec.texas.gov

I=Inspected	NI=Not Inspected	NP=Not Present	D=Deficient
I NI NP D			



Notice: Life expectancy of the roofing material is not covered by this property inspection report. If any concerns exist about the roof covering life expectancy or potential for future problems, a roofing specialist should be consulted. The Inspector cannot offer an opinion or warranty as to whether the roof has leaked in the past, leaks now, or may be subject to future leaks, either expressed or implied.

The inspection of this roof may show it to be functioning as intended or in need of minor repairs. This inspection does not determine the insurability of the roof. You are strongly encouraged to have your Insurance Company physically inspect the roof, prior to the expiration of any time limitations such as option or warranty periods, to fully evaluate the insurability of the roof.

 $\overline{\square} \square \square \overline{\square}$

D. Roof Structures and Attics

Viewed From: Attic Decked Space Only

Approximate Average Depth of Insulation: 4" to 6"

(Note: Generally recommended depth of attic floor insulation is approximately 10+ inches to achieve a R30 rating.)

Insulation Type: Loose Filled

Description of Roof Structure: Rafter Assembly *Attic Accessibility*: Partial *Comments*:

Roof Structure

All components were found to be performing and in satisfactory condition on the day of the inspection.

I=Inspected	NI=Not Inspected	NP=Not Present	D=Deficient	
I NI NP D				



Attic Ventilation

All components were found to be performing and in satisfactory condition on the day of the inspection.

Attic Insulation

• The attic insulation is lower than typical and it is recommended to add additional insulation to achieve at least a R-30 rating.

Note: Visible evidence of rodent activity was observed in the attic area. It is recommended to have a Certified Pest Control Operator further evaluate this condition and make corrections as necessary.

I NI NP D	I=Inspected	NI=Not Inspected	NP=Not Present	D=Deficient	
	I NI NP D				



Attic Ladder/Hatch Opening

• The attic ladder appears to be in poor condition and improvements or replacement is recommended for reasons of safety.

Note: The attic ladder/hatch door is not insulated at this time. This is an "As Built" condition that does not meet current energy standards. It is recommended to insulate the ladder/hatch door.

Note: There was no weather-stripping observed around the attic ladder/hatch opening. This is an "As Built" condition that does not meet current energy standards. It is recommended to weather-strip the ladder/hatch opening.

I=Inspected	NI=Not Inspected	NP=Not Present	D=Deficient	
I NI NP D				



$\boxdot \Box \Box \boxdot$

E. Walls (Interior and Exterior)

Comments:

Description of Exterior Cladding: Wood Type Veneer, Masonite Veneer, Brick Veneer and Fiber Cement Board

Interior Walls & Surfaces

- Wall surface damage was observed in the garage.
- The baseboards were observed to be water stained and/or damaged in the half bathroom. The cause and remedy should be further evaluated and corrected as necessary.
- Interior wall joint cracks were observed in the several locations throughout the house.

Notice: The inspector was unable to inspect all of the interior surfaces because of window treatments, personalized wall treatments / finishes, personal effects, large, heavy or fragile storage and/or furniture. **Note:** There is evidence of painting and patching to the interior finish and prior interior finish repairs. This condition could limit the Inspectors visual observations and ability to render accurate opinions as to the performance of the structure.

Note: Nail heads were observed to be pushing through the interior finish in one or more locations.



I=Inspected	NI=Not Inspected	NP=Not Present	D=Deficient	
I NI NP D				



I=Inspected	NI=Not Inspected	NP=Not Present	D=Deficient
I NI NP D			

Exterior Walls & Surfaces

Notice: There is Masonite siding in place at the time of this inspection. This is an older siding system that is prone to failure and moisture intrusion into the property. Full evaluation of all of the siding components and the siding integrity is recommended. It is recommended to budget for replacement of all the older siding to prevent further damage to the structure.


- The exterior veneer / cladding has some deterioration and/or damage on the north, east, west and south sides of the structure.
- The wood veneer trim has some deterioration or damage on the north, east, west and south sides of the structure.
- All wood to ground contact at the base of the siding should be eliminated. Rotted or damaged siding that is uncovered should be repaired. The siding was observed to be in contact with the finish grade (ground) on the north, east, west and south sides of the structure.
- Caulking improvements are recommended for the area between the exterior veneer and the window frames. It is recommended to use an elastomeric sealant.
- All joints between two different types of siding should be properly sealed. It is recommended to use elastomeric sealant.
- The area between the exterior cladding / veneer and all of the wall penetrations / openings should be properly sealed. Areas such as utility connections, downspouts, hose bibbs, lighting fixtures, receptacles, vent termination covers, etc. It is recommended to use an elastomeric sealant.
- Caulking improvements are recommended for the area between the exterior veneer and the garage door trim boards. It is recommended to use an elastomeric sealant.
- The exterior veneer trim board is missing on the chimney.
- The garage door trim has some deterioration and/or damage at the bottom.

Note: Mortar and/or brick cracks were observed in the exterior veneer on the north, east, west and south sides of the structure.

Note: The heavy foliage growing on, over or around the exterior walls of the structure should be trimmed back at least 18-inches. The heavy foliage will limit the inspectors visual observation of the exterior surfaces.



I=Inspected	NI=Not Inspected	NP=Not Present	D=Deficient	
I NI NP D				



 Page 17 of 64

 This confidential report is prepared exclusively for Bridget Matthews on 11/20/2023.


 © A-Action
 713-730-3151
 www.A-ActionHouston.com

 REI 7-6 (8/9/21)
 Promulgated by the Texas Real Estate Commission • (512) 936-3000 • www.trec.texas.gov

I=Inspected	NI=Not Inspected	NP=Not Present	D=Deficient	
I NI NP D				




I=Inspected	NI=Not Inspected	NP=Not Present	D=Deficient	
I NI NP D				



I=Inspected	NI=Not Inspected	NP=Not Present	D=Deficient
I NI NP D			
			Crack

I=Inspected	NI=Not Inspected	NP=Not Present	D=Deficient	
I NI NP D				




 Page 21 of 64

 This confidential report is prepared exclusively for Bridget Matthews on 11/20/2023.

 © A-Action
 713-730-3151
 www.A-ActionHouston.com

 REI 7-6 (8/9/21)
 Promulgated by the Texas Real Estate Commission • (512) 936-3000 • www.trec.texas.gov

I=Inspected	NI=Not Inspected	NP=Not Present	D=Deficient	
I NI NP D				





F. Ceilings and Floors

Comments:

Ceilings

- Elevated moisture levels were detected in the ceiling finished surfaces in the garage, laundry room. The cause and remedy should be further evaluated and corrected as necessary. Additional Note: Due to the elevated moisture, other adverse conditions such as mold-like substance growth, wood rot/deterioration and wood destroying insects are possible.
- Water stains and water damage was observed on the ceiling finishes in the garage. The cause and remedy should be further evaluated and corrected as necessary.
- Ceiling joint cracks were observed in the several locations throughout the house.

Note: There is evidence of painting and patching to the interior finish and prior interior finish repairs. This condition could limit the Inspectors visual observations and ability to render accurate opinions as to the performance of the structure.

Note: Nail heads were observed to be pushing through the interior finish in one or more locations.

I=Inspected	NI=Not Inspected	NP=Not Present	D=Deficient	
I NI NP D				





Floors

- The floor tile(s) were observed to be cracked and/or damaged in the living room.
- The floor covering is stained in one or more locations of the home.

 Page 23 of 64

 This confidential report is prepared exclusively for Bridget Matthews on 11/20/2023.

 © A-Action
 713-730-3151
 www.A-ActionHouston.com

 REI 7-6 (8/9/21)
 Promulgated by the Texas Real Estate Commission • (512) 936-3000 • www.trec.texas.gov

I=Inspected	NI=Not Inspected	NP=Not Present	D=Deficient	
I NI NP D				







G. Doors (Interior and Exterior) Comments:

Interior Doors

All components were found to be performing and in satisfactory condition on the day of the inspection.

Exterior Doors

- The door is sticking to the front entry door. .
- Weather-stripping improvements are recommended for the front entry, garage entry exterior door(s).
- The garage entry door is not equipped with a self-closing device. .

I=Inspected	NI=Not Inspected	NP=Not Present	D=Deficient	
I NI NP D				



Sliding Glass Door

- The primary bedroom, living room sliding glass door is not rolling smoothly in its tracks. Improvements are recommended so the door will function properly when operated.
- The living room sliding glass door lock is not functioning properly.



 Page 25 of 64

 This confidential report is prepared exclusively for Bridget Matthews on 11/20/2023.

 © A-Action
 713-730-3151
 www.A-ActionHouston.com

 REI 7-6 (8/9/21)
 Promulgated by the Texas Real Estate Commission • (512) 936-3000 • www.trec.texas.gov

I=Inspected	NI=Not Inspected	NP=Not Present	D=Deficient
I NI NP D			



Overhead Garage Door

- Some damage to the overhead garage door was observed.
- The locks Were observed to not be functioning properly.



 Page 26 of 64

 This confidential report is prepared exclusively for Bridget Matthews on 11/20/2023.

 © A-Action
 713-730-3151
 www.A-ActionHouston.com

 REI 7-6 (8/9/21)
 Promulgated by the Texas Real Estate Commission • (512) 936-3000 • www.trec.texas.gov

I=Inspected	NI=Not Inspected	NP=Not Present	D=Deficient	
I NI NP D				
	H. Windows Comments:			

Window Screens

• One or more of the window screens were observed to be missing.



Windows

• The window(s) on the 2nd floor are installed less than 24 inches from the floor, with no visible safety/fall protection. This is a safety hazard especially for small children. A window guard is recommended to prevent the window(s) from opening more than 4 inches.

Additional Notice from the Inspector: It is the opinion of this inspector that although this component may be functioning as intended or in need of minor repairs, you should be aware that this is an older component and the future life expectancy cannot be determined. You can continue to use and service this component until replacement is necessary.



I=Inspected	NI=Not Inspected	NP=Not Present	D=Deficient	
I NI NP D				
	I. Stairways (Interior and	d Exterior)		

Comments:

- The stairway guard balusters and/or spindles are installed too far apart under current building standards. This may be an "as-built" condition but per TREC standards of practice we are required to report this condition as a deficiency. You may consider corrective measures for improved safety.
- The handrail and/or guardrail for the stairway is loose and should be better secured for reasons of safety.





J. Fireplaces and Chimneys *Comments*:

The chimney flue should be cleaned by a Qualified Chimney Sweep. A creosote / soot build-up was observed in the visible flue area.

I=Inspected	NI=Not Inspected	NP=Not Present	D=Deficient	
I NI NP D				






 $\blacksquare \Box \Box \blacksquare$

K. Porches, Balconies, Decks, and Carports *Comments*:

Porches / Patio

• Minor cracks and/or deficiencies were observed in the patio.



 Page 29 of 64

 This confidential report is prepared exclusively for Bridget Matthews on 11/20/2023.

 © A-Action
 713-730-3151
 www.A-ActionHouston.com

 REI 7-6 (8/9/21)
 Promulgated by the Texas Real Estate Commission • (512) 936-3000 • www.trec.texas.gov

I=Inspected	NI=Not Inspected	NP=Not Present	D=Deficient	
I NI NP D				



Sidewalk(s)

• The sidewalk is damaged.



Driveway

• Larger than typical cracks and/or deficiencies were observed in the driveway.



 Page 30 of 64

 This confidential report is prepared exclusively for Bridget Matthews on 11/20/2023.

 © A-Action
 713-730-3151
 www.A-ActionHouston.com

 REI 7-6 (8/9/21)
 Promulgated by the Texas Real Estate Commission • (512) 936-3000 • www.trec.texas.gov

I=Inspected	NI=Not Inspected	NP=Not Present	D=Deficient
I NI NP D			



1				
I=Inspected	NI=Not Inspected	NP=Not Present	D=Deficient	
I NI NP D				
ØOOØ	A. Service Entrance and Comments: Panel Box	<i>a Disconnect Rating</i> : 125 amp erior Wall Unable To Determine		

The buyer should have the electrical system checked by a Qualified Licensed Electrician. The observations made to support the rendering of this opinion are listed but not limited to the following:

- The breakers (overcurrent devices) in the electrical panel are not properly labeled.
- There is no surge protection device installed at the panel box. Under the current National Electrical Code, all electrical systems should have surge protection. This is an "as built" condition. It is recommended to add a surge protection device to the panel box.
- There is no ground fault circuit interrupter type breaker for the dryer outlet, electric oven installed at the panel box. This does not meet current building standards.

Note: There were circuit breakers in the main electrical service panel that were not listed by the panel manufacturer. Because circuit breakers were made by different manufacturers, they vary in design. Panel manufacturers typically require that breakers manufactured by their company be used in their panel unless otherwise indicated on the panel label. Breakers from one manufacturer used in the panel of another manufacturer may result in poor connections which can create a potential fire or shock hazard. I recommend correction by a licensed electrician.

Note: Due to the limited nature of a general home inspection, it is possible that additional deficiencies will be discovered by a licensed technician. It is recommended to have the system serviced prior to the expiration of any option/warranty period.



I=Inspected	NI=Not Inspected	NP=Not Present	D=Deficient
I NI NP D			



Arc-Fault Circuit Interrupter Protection (AFCI)

• None of the required dwelling unit devices, receptacle and lighting outlets (switches, receptacles and fixtures) are connected to an arc-fault circuit-interrupter (AFCI) circuit device. AFCI devices were first required under the 1999 National Electrical Code and under the 2014 NEC, all living space, kitchen and laundry room devices, receptacle and lighting outlets (switches, receptacles and fixtures) should be connected to an arc-fault circuit interrupter (AFCI) device.

Grounding / Bonding

• I was unable to locate the electrical bond connection for the gas piping back to the grounding electrode system. All bond connections should be accessible for inspection, repair or replacement. This condition should be further investigated and corrected if necessary.



I=Inspected	NI=Not Inspected	NP=Not Present	D=Deficient
I NI NP D			

☑ □ ☑ B. Branch Circuits, Connected Devices, and Fixtures

Type of Wiring: Copper *Comments*:

Receptacle Outlets

- There are no tamper resistant receptacles installed at the time of inspection. Under current building standards, all receptacles that are less than five and a half feet above the floor should be tamper resistant. This is an "as built" condition, but per TREC standards of practice, we are required to report this condition as deficient. Tamper Resistant outlets are required per the 2008 National Electric Code. You may consider corrective measures for improved safety.
- One or more of the receptacles is missing its cover plate in the garage.
- The kitchen counter top receptacles are not connected to a ground fault circuit interrupter (GFCI) device. Under current electrical standards, all of the kitchen counter top receptacles and any receptacle within 6-feet of the sink should have GFCI protection.
- All exterior receptacles should have weather tight covers. The receptacle weather cover plate is damaged and/or missing on the front porch.
- One or more of the receptacles were observed to have an open ground connection in the kitchen.

Note: Some of the receptacles in the home were inaccessible and could not be reached for inspection due to height, personal effects, heavy storage, furniture or conditions outside the control of the inspector.





 Page 34 of 64

 This confidential report is prepared exclusively for Bridget Matthews on 11/20/2023.

 © A-Action
 713-730-3151
 www.A-ActionHouston.com

 REI 7-6 (8/9/21)
 Promulgated by the Texas Real Estate Commission • (512) 936-3000 • www.trec.texas.gov

I=Inspected	NI=Not Inspected	NP=Not Present	D=Deficient
I NI NP D			

Arc-Fault Circuit Interrupter Protection (AFCI)

• None of the required dwelling unit devices, receptacle and lighting outlets (switches, receptacles and fixtures) are connected to an arc-fault circuit-interrupter (AFCI) circuit device. AFCI devices were first required under the 1999 National Electrical Code and under the 2014 NEC, all living space, kitchen and laundry room devices, receptacle and lighting outlets (switches, receptacles and fixtures) should be connected to an arc-fault circuit interrupter (AFCI) device.

Switches

All components were found to be performing and in satisfactory condition on the day of the inspection.

Fixtures

- One or more of the light fixtures are inoperative in the several locations throughout the house. This may be due to a bad bulb or some other unknown condition. This condition should be further evaluated and corrected as necessary.
- The ceiling fan is not balanced properly and wobbles when operated in the upstairs front corner bedroom.
- One or more of the ceiling fan blades are warped in the upstairs side middle bedroom.
- One or more of the closet light fixtures are installed without globes and/or covers. Safety precautions should be taken around these light fixtures.



 Page 35 of 64

 This confidential report is prepared exclusively for Bridget Matthews on 11/20/2023.

 © A-Action
 713-730-3151
 www.A-ActionHouston.com

 REI 7-6 (8/9/21)
 Promulgated by the Texas Real Estate Commission • (512) 936-3000 • www.trec.texas.gov

I=Inspected	NI=Not Inspected	NP=Not Present	D=Deficient	
I NI NP D				





Smoke Alarms

- There are not enough smoke alarms located in the home. Under current building standards, there should be a smoke alarm located in each sleeping room, outside each separate sleeping area in the immediate vicinity of the sleeping rooms, and on each additional story of the dwelling.
- One or more of the smoke alarms are missing in the primary bedroom.

Note: It is recommended to replace the batteries in all of the smoke detectors once a year for reasons of safety.

I=Inspected	NI=Not Inspected	NP=Not Present	D=Deficient
I NI NP D			



Carbon Monoxide Alarms


• I was unable to locate a carbon monoxide alarm in the immediate vicinity of the bedrooms.

Doorbell / Chime

Note: There is a smart/camera-style doorbell installed. The inspector may not be able to test the operation of the doorbell chime component due to the chime being bypassed by the upgraded doorbell system.

I=Inspected	NI=Not Inspected	NP=Not Present	D=Deficient	
I NI NP D				
	 III. HEATING, VE. A. Heating Equipment Type of Systems: Energy Sources: Comments: Central Heating System Brand Name: Trane 		R CONDITIONING SYST	EMS

- The dirty air filter should be replaced.
- The air return system currently has two filters in place (Double Filtered). The configuration will adversely affect the return air flow and performance of the HVAC system. This condition should be further evaluated and corrected as necessary.
- The heater gas supply line is not equipped with a sediment trap just before the gas appliance connector. This condition does not meet current installation requirements and should be corrected.





I=Inspected	NI=Not Inspected	NP=Not Present	D=Deficient	
I NI NP D				
	_			







 Page 39 of 64

 This confidential report is prepared exclusively for Bridget Matthews on 11/20/2023.

 © A-Action
 713-730-3151
 www.A-ActionHouston.com

 REI 7-6 (8/9/21)
 Promulgated by the Texas Real Estate Commission • (512) 936-3000 • www.trec.texas.gov

I=Inspected	NI=Not Inspected	NP=Not Present	D=Deficient
I NI NP D			

 \square \square \square \square \square **B.** Cooling Equipment

Type of Systems: Comments:

Central Cooling System

Today's Temperature Differential (Delta-T): <u>18</u> Approximate System Age: 2013 Approximate System Size: 5 ton Brand Name: Trane Freon Type: R410A

The HVAC system and equipment should be checked and serviced by a Qualified / Licensed HVAC Technician. The observations made to support the rendering of this opinion are listed but may not be limited to the following:

- The air return system currently has two filters in place (Double Filtered). The configuration will adversely affect the return air flow and performance of the HVAC system. This condition should be further evaluated and corrected as necessary.
- The dirty air filter should be replaced.
- There was an unknown mold like substance observed on the outer surface of the HVAC system. Evaluation of this substance is beyond the scope of this inspection. If any concerns exist on the type and/or nature of this substance, we recommend further evaluation by a professional in the Air Quality sampling field.
- The auxiliary/secondary drain pan under the coil housing is rusted through and should be replaced.
- The evaporator coils were observed to be dirty and should be cleaned for air quality and system efficiency.

Note: Due to the limited nature of a general home inspection, it is possible that additional deficiencies will be discovered by a licensed technician. It is recommended to have the system serviced prior to the expiration of any option/warranty period.



I=Inspected	NI=Not Inspected	NP=Not Present	D=Deficient	
I NI NP D				



 Page 41 of 64

 This confidential report is prepared exclusively for Bridget Matthews on 11/20/2023.

 © A-Action
 713-730-3151
 www.A-ActionHouston.com

 REI 7-6 (8/9/21)
 Promulgated by the Texas Real Estate Commission • (512) 936-3000 • www.trec.texas.gov

I=Inspected	NI=Not Inspected	NP=Not Present	D=Deficient	
I NI NP D				



Notice: Temperature differential readings (Delta-T) are an accepted industry standard of practice for testing the proper operation of the cooling system. Our company policy normal acceptable range is considered approximately **between 15 to 20 degrees** °F total difference (Delta-T) measured between the return air and supply air within close proximity of the related coils of the system being evaluated. Conditions such as but not limited to; excessive humidity, high or low outdoor temperatures or restricted airflow may indicate abnormal operation even through the equipment is functioning basically as designed and occasionally may indicate normal operation in spite of an equipment malfunction. *The inspector will not be able to anticipate future events, conditions or changes in performance of any component or*

Page 42 of 64

This confidential report is prepared exclusively for Bridget Matthews on 11/20/2023.© A-Action713-730-3151www.A-ActionHouston.comREI 7-6 (8/9/21)Promulgated by the Texas Real Estate Commission • (512) 936-3000 • www.trec.texas.gov

I=Inspected	NI=Not Inspected	NP=Not Present	D=Deficient	
I NI NP D				
	system due to changes i	in use or occupancy. The ins	spector makes no guarante	e or warranty, express or

system due to changes in use or occupancy. The inspector makes no guarantee or warranty, express or implied, as to future performance of any item, system or component.

 $\boxdot \Box \Box \boxdot$

C. Duct Systems, Chases, and Vents

Comments:

• The air-return chase for the HVAC system is dirty and should be cleaned to help maintain good air quality.





 Page 43 of 64

 This confidential report is prepared exclusively for Bridget Matthews on 11/20/2023.

 © A-Action
 713-730-3151
 www.A-ActionHouston.com

 REI 7-6 (8/9/21)
 Promulgated by the Texas Real Estate Commission • (512) 936-3000 • www.trec.texas.gov

I=Inspected	NI=Not Inspected	I	NP=Not Present	D=Deficient
I NI NP D				

IV. PLUMBING SYSTEMS

$\boxdot \Box \Box \blacksquare$	A.	Plumbing Supply, Distribution Systems and Fixtures
----------------------------------	----	--

Location of water meter: Within 5-feet of Front Curb Location of main water supply valve: Unable to Locate a Main Supply Valve Static water pressure reading: 40 to 50 psi Type of supply piping material: Galvanized Comments:

Water Supply System

• There are galvanized water lines in use at the time of this inspection. This is an older obsolete water supply system that is prone to water leaks. Full evaluation of all of the galvanized water line components and the integrity of those components are beyond the scope of this inspection. You are strongly encouraged to have the integrity of all of the galvanized water line components further evaluated by a qualified plumber prior to the expiration of any time limitations such as option or warranty periods. All plumber recommended repairs should be made.

It would be wise to budget for replacement of all the older galvanized water supply system and to make a conversion over to a newer type of water supply system as soon as it is financially feasible.



Exterior Faucets/Fixtures

- One or more of the exterior water hose bibs (faucet) do not have a back-flow or anti-siphon device (Vacuum Breakers) in place.
- . .

Laundry Connections

All components were found to be performing and in satisfactory condition on the day of the inspection.

I=Inspected	NI=Not Inspected	NP=Not Present	D=Deficient
I NI NP D			



<u>Kitchen Sink</u>

- The faucet assembly is loose.
- The sprayer head is damaged.





Downstairs Half Bath All components were found to be performing and in satisfactory condition on the day of the inspection.

 Page 45 of 64

 This confidential report is prepared exclusively for Bridget Matthews on 11/20/2023.

 © A-Action
 713-730-3151
 www.A-ActionHouston.com

 REI 7-6 (8/9/21)
 Promulgated by the Texas Real Estate Commission • (512) 936-3000 • www.trec.texas.gov

I=Inspected	NI=Not Inspected	NP=Not Present	D=Deficient
I NI NP D			



Primary Bathroom

Bathtub

- Cracked, deteriorated and/or missing grout and/or caulking should be repaired or replaced as necessary.
- The tub spout is not properly sealed at the wall. This condition has the potential to allow water to leak back into the wall cavity.
- The stopper is missing.
- The shower head is inoperative.



I=Inspected	NI=Not Inspected	NP=Not Present	D=Deficient	
I NI NP D				
		3.82		
		10 40 000	0	







 Page 47 of 64

 This confidential report is prepared exclusively for Bridget Matthews on 11/20/2023.

 © A-Action
 713-730-3151
 www.A-ActionHouston.com

 REI 7-6 (8/9/21)
 Promulgated by the Texas Real Estate Commission • (512) 936-3000 • www.trec.texas.gov

I=Inspected	NI=Not Inspected	NP=Not Present	D=Deficient
I NI NP D			

Upstairs Hall Bathroom

Bathtub

- The tub spout is not properly sealed at the wall. This condition has the potential to allow water to leak back into the wall cavity.
- The faucet assembly is not properly sealed at the wall. This condition has the potential to allow water to leak back into the wall cavity.

Lavatory / Sink

• The faucet assembly is loose.



I=Inspected	NI=Not Inspected	NP=Not Present	D=Deficient
I NI NP D			



Notice: The Inspector has attempted to discover and report conditions requiring further evaluation or repair. However; determining the condition of any component that is not visible and/or accessible, such as plumbing components that are buried, beneath the foundation, located within construction voids or otherwise concealed, and reporting any deficiency that does not appear or become evident during our limited cursory and visual survey is outside the scope of this inspection. *The inspector will not be able to anticipate future events, conditions or changes in performance of any component or system due to changes in use or occupancy. The inspector makes no guarantee or warranty, express or implied, as to future performance of any item, system or component.*

$\boxdot \Box \Box \Box$

B. Drains, Wastes, and Vents

Type of drain piping material: PVC *Comments*:

All components were found to be performing and in satisfactory condition on the day of the inspection.



Notice: Reporting the condition of drains, wastes and vent piping that is not completely visible and/or accessible or; reporting any defect or deficiency that requires extended use of the system to develop or does not become evident during our limited cursory and visual survey is outside the scope of the inspection. This is a limited cursory and visual survey of the accessible general conditions and circumstances present at the time of this inspection. Opinions are based on general observations made

Page 49 of 64This confidential report is prepared exclusively for Bridget Matthews on 11/20/2023.© A-Action713-730-3151Www.A-ActionHouston.comREI 7-6 (8/9/21)Promulgated by the Texas Real Estate Commission • (512) 936-3000 • www.trec.texas.gov

-			
I=Inspected	NI=Not Inspected	NP=Not Present	D=Deficient
I NI NP D			
	conditions and not of a inspector will not be a component or system of	bsolute fact and are only ble to anticipate future evolute to changes in use or	Therefore, the opinions expressed are one of apparent good for the date and time of this inspection. <u><i>T</i></u> <u><u><i>T</i></u><u><i>T</i></u><u><i>t</i></u><u><i>ents, conditions or changes in performance of an</i><u><i>occupancy. The inspector makes no guarantee of</i><u><i>t</i></u><u><i>t</i><u><i>c</i></u><u><i>of</i></u><u><i>any item, system or component.</i></u></u></u></u></u>
0 0 0 0	C. Water Heating Equipm Energy Sources: Capacity: Comments:	ent	
	Water Heater – Energ Location: Attic Approximate Capacity Approximate Age: 201 Brand Name: Whirlp	: 50 Gallons 2	
		-	be checked and serviced by a Qualified / Licensed ering of this opinion are listed but may not be limited
	 three sheet metal scr The temperature and one or more location The fittings at the to copper and/or brass) fittings or install a di occurring. The water heater gas 	ews. pressure relief (TPR) valve is. The TPR discharge pipe is p of the water heater are ma . It is recommended to repl ielectric union between the to supply line is not equipped	anically attached to the draft hood with a minimum o discharge pipe is running in an upwards direction in should run gravitationally downwards at all points. de of dissimilar metals (galvanized steel connected to ace the galvanized steel fittings with brass or copper wo dissimilar metals to prevent electrolysis from with a sediment trap just before the gas appliance installation requirements and should be corrected.
		Samples of correct s	diment trap installation.
		Provide the second seco	

Note: Due to the limited nature of a general home inspection, it is possible that additional deficiencies will be discovered by a licensed technician. It is recommended to have the system serviced prior to the expiration of any option/warranty period.

I=Inspected	NI=Not Inspected	NP=Not Present	D=Deficient	
I NI NP D				
		Whirlpool		
	A service of sector and sector an			

 Page 51 of 64

 This confidential report is prepared exclusively for Bridget Matthews on 11/20/2023.

 © A-Action
 713-730-3151
 www.A-ActionHouston.com

 REI 7-6 (8/9/21)
 Promulgated by the Texas Real Estate Commission • (512) 936-3000 • www.trec.texas.gov

I=Inspected	NI=Not Inspected	NP=Not Present	D=Deficient	
I NI NP D				



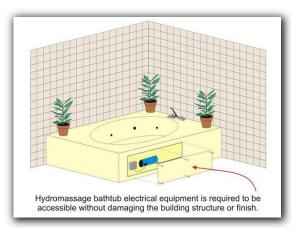
$\boxdot \Box \Box \blacksquare$

D. Hydro-Massage Therapy Equipment

Comments:

Location of GFCI: Unable to locate a GFCI for equipment.

• The access to the hydro-massage therapy equipment motor is not readily accessible and inspection of the equipment lines and motor could not be performed. This does not meet current installation standards.



• I was unable to locate a ground fault circuit interrupter (GFCI) receptacle or breaker for the hydromassage therapy equipment. The homeowner should be consulted on the location of this GFCI device. If there is no GFCI device installed on the hydro-massage therapy equipment circuit, a GFCI receptacle or breaker should be installed for reasons of safety.

I=Inspected	NI=Not Inspected	NP=Not Present	D=Deficient	
I NI NP D				



$\boxdot \Box \Box \blacksquare$

E. Gas Distribution Systems and Gas Appliances

Location of gas meter: Within 3-feet of east exterior wall. Type of gas distribution piping material: Black Steel Pipe, Flexible Appliance Connector, Galvanized Comments:

- I was unable to locate the electrical bond connection for the gas piping back to the grounding electrode system. All bond connections should be accessible for inspection, repair or replacement. This condition should be further investigated and corrected if necessary.
- The Water Heater, Heater gas supply line is not equipped with a sediment trap just before the gas appliance connector. This condition does not meet current installation requirements and should be corrected.



Notice: The Inspector will use a combustible gas leak detector on accessible gas lines, joints, unions and connectors and report visible deficiencies found at the time and date of the inspection. The inspector inspects the gas lines from the point they enter the structure and will complete the inspection without digging, damaging property, permanent construction or building finish. When performing the inspection, the inspector will keep in consideration the age of the system and normal wear and tear from ordinary use when rendering opinions.

The inspector is not required to and will not inspect sacrificial anode bonding or for its existence. The Inspector is not licensed to and will not perform a pressure test on the gas line system. The Inspector

 Page 53 of 64

 This confidential report is prepared exclusively for Bridget Matthews on 11/20/2023.

 © A-Action
 713-730-3151
 www.A-ActionHouston.com

 REI 7-6 (8/9/21)
 Promulgated by the Texas Real Estate Commission • (512) 936-3000 • www.trec.texas.gov

I=Inspected	NI=Not Inspected	NP=Not Present	D=Deficient	
I NI NP D				
	behind fireplace hearths. gas line failure and/or d	Propane tanks will not be in leficiencies or code complia	nderground), construction voids, between the walls nspected. If any further concerns exist about possi ance, we recommend the buyer have the gas syst er and/or a qualified licensed master plumber prior	ble tem

the expiration of any time limitations such as option or warranty periods.

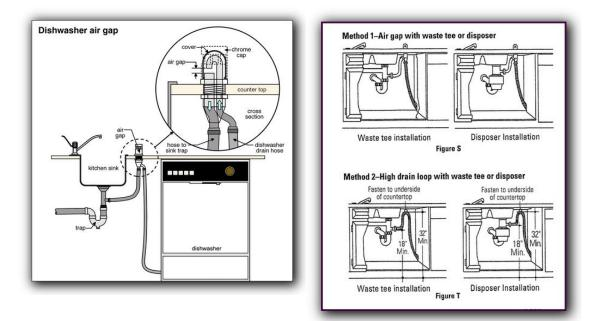
I=Inspected	NI=Not Inspected	NP=Not Present	D=Deficient	
I NI NP D				
		V. APPLIAN	CES	

 $\boxdot \Box \Box \blacksquare$

A. Dishwashers Comments:

Brand Name: Whirlpool

• The dishwasher drain hose is not properly installed to prevent back flow or anti-siphoning. It is recommended that an air gap device or high drain loop be installed in the drain line.







B. Food Waste Disposers Comments:

All components were found to be performing and in satisfactory condition on the day of the inspection.

I=Inspected	NI=Not Inspected	NP=Not Present	D=Deficient
I NI NP D			



$\boxdot \Box \Box \boxdot$

C. Range Hood and Exhaust Systems *Comments*:

• The light at the range hood is inoperative.

Note: The range exhaust vent is dirty and should be cleaned.



$\boxdot \Box \Box \checkmark$

D. Ranges, Cooktops, and Ovens Comments: Range Brand Name: Frigidaire

- The oven was inoperative at the time of this inspection.
- The range can be easily tipped over and should be equipped with an anti-tip device, for safety.

 Page 56 of 64

 This confidential report is prepared exclusively for Bridget Matthews on 11/20/2023.

 © A-Action
 713-730-3151
 www.A-ActionHouston.com

 REI 7-6 (8/9/21)
 Promulgated by the Texas Real Estate Commission • (512) 936-3000 • www.trec.texas.gov

I=Inspected	NI=Not Inspected	NP=Not Present
I NI NP D		

D=Deficient

ANTI-TIP DEVICE

AWARNING — To reduce the risk of tipping, the appliance must be secured by properly installed Anti-Tip bracket packed with this appliance.

If the Anti-Tip device supplied with the range does not fit this application, use the universal Anti-Tip device WB2X7909.



AWARNING -

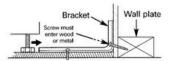
- All ranges can tip
- Injury to persons could result
 Install Anti-Tip bracket packed
- with range

 See Installation Instructions

If you pull the range out and away from the wall for any reason, make sure the Anti-Tip bracket is engaged when the range is pushed back against the wall.

9 ANTI-TIP DEVICE INSTALLATION

An **Anti-Tip bracket** is supplied with instructions for installation in a variety of locations. The instructions include all necessary information to complete the installation. Read the **Safety Instructions** and the instructions that fit your situation before beginning installation.



Typical installation of anti-tip bracket attachment to wall

A WARNING:

- Range must be secured by Anti-Tip bracket supplied.
- If the Anti-Tip device supplied with the range does not fit this application, use the universal Anti-Tip device WB2X7909.
- · See instructions to install (supplied with bracket).
- Unless properly installed, the range could be tipped by stepping or sitting on the door. Injury may result from spilled hot liquids or from the range itself.





I=Inspected	NI=Not Inspected	NP=Not Present	D=Deficient	
I NI NP D				







E. Microwave Ovens

Comments: Brand Name: Frigidaire

- The microwave oven handle is missing.
- The microwave oven door is damaged.





 Page 58 of 64

 This confidential report is prepared exclusively for Bridget Matthews on 11/20/2023.

 © A-Action
 713-730-3151
 www.A-ActionHouston.com

 REI 7-6 (8/9/21)
 Promulgated by the Texas Real Estate Commission • (512) 936-3000 • www.trec.texas.gov

I=Inspected	NI=Not Inspected	NP=Not Present	D=Deficient
I NI NP D			

- Image: Second stateImage: Second s
 - The mechanical exhaust vent fan was noisy in the half bathroom.



G. Garage Door Operators Comments:

Note: This appliance was not present/not installed at the time of inspection.

 $\blacksquare \square \blacksquare \blacksquare$

H. Dryer Exhaust Systems

Comments:

All components were found to be performing and in satisfactory condition on the day of the inspection.



I=Inspected	NI=Not Inspected	ľ	NP=Not Present	D=Deficient
I NI NP D				
		VI.	OPTIONAL SYST	EMS

$$\Box \Box \Box \Box$$

A. Thermal Imaging / Infrared *Comments*:

• Elevated moisture was observed in the garage, laundry room. The cause should be further evaluated and corrected as necessary. Additional Note: Due to the elevated moisture, other adverse conditions such as mold-like substance growth, wood rot/deterioration and wood destroying insects are possible.

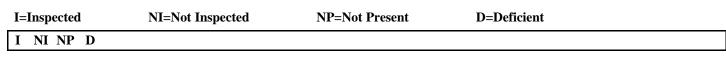



 Page 60 of 64

 This confidential report is prepared exclusively for Bridget Matthews on 11/20/2023.

 © A-Action
 713-730-3151
 www.A-ActionHouston.com

 REI 7-6 (8/9/21)
 Promulgated by the Texas Real Estate Commission • (512) 936-3000 • www.trec.texas.gov





 Page 61 of 64

 This confidential report is prepared exclusively for Bridget Matthews on 11/20/2023.

 © A-Action
 713-730-3151
 www.A-ActionHouston.com

 REI 7-6 (8/9/21)
 Promulgated by the Texas Real Estate Commission • (512) 936-3000 • www.trec.texas.gov

I=Inspected	NI=Not Inspected	NP=Not Present	D=Deficient	
I NI NP D				
		67	S°F	



INSPECTION AGREEMENT PLEASE READ THIS AGREEMENT CAREFULLY BEFORE SIGNING

This Inspection Agreement (herein after known as the Agreement) is entered into on this day, 11/20/2023, between Bridget Matthews (herein known as the Client) and A-Action (herein known as the Inspector) for the purpose of performing a general property condition inspection concerning 16015 Sunbeam River Dr. (herein known as the property).

I. SCOPE OF SERVICES

- A. A real estate inspection is a non-technically exhaustive, limited visual survey and basic performance evaluation of the systems and components of a building using normal controls and does not require the use of specialized equipment or procedures. The purpose of the inspection is to provide the Client with information regarding the general condition of the Property at the time of inspection.
- B. In exchange for the inspection fee (\$571.00) paid by the Client, the Inspector agrees to provide the Client with an Inspection Report setting out the Inspector's professional opinions concerning the condition of the Property further described in the report. The inspection will be performed in accordance with the Standards of Practice promulgated by the Texas Real Estate Commission. Inspector will attempt to identify major defects and problems with the Property. However, Client acknowledges that the Inspection Report may not identify all defects or problems.
- C. The inspection is limited to those items which are easily accessible, seen, viewed or capable of being approached, entered and/or operated by the Inspector at the time of the inspection as set out in the Inspection Report. The Inspector will not climb over obstacles, move furnishings or large, heavy, or fragile objects, remove walls, floors, wall coverings, floor coverings and other obstructions in order to inspect concealed items. The inspector will not turn on decommissioned equipment, systems, utility services. Systems, components and conditions which are not specifically addressed in the Inspection Report are excluded.
- D. The Inspection Report may indicate one of the following opinions of the Inspector regarding a particular item:
 - 1. The item is performing its intended function, achieving an operation, function or configuration relative to accepted industry standard practices with consideration of age and normal wear and tear from ordinary use at the time of the inspection;
 - 2. The item is in need of replacement, maintenance or repair; or
 - 3. Further evaluation by an expert is recommended.

II. INSPECTION REPORT

- A. The Inspection Report provided by the Inspector will contain the Inspector's professional, good-faith opinions concerning the need for repair or replacement of certain observable items. All statements in the report are the Inspector's opinions and should not be construed as statements of fact or factual representations concerning the Property. By signing this Agreement, the Client understands that the services provided by the Inspector fall within the Professional Services Exemption of the Texas Deceptive Trade Practices Act ("DTPA") and agrees that no cause of action exists under the DTPA related to the services provided.
- B. Unless specifically stated, the report <u>WILL NOT INCLUDE</u> and should not be read to indicate <u>OPINIONS AS TO</u>;
 - 1. the presence, absence, or risk of environmental conditions such as asbestos, lead-based paint, **MOLD**, mildew, corrosive or contaminated drywall "Chinese Drywall" or any other environmental hazard, environmental pathogen, carcinogen, toxin, mycotoxin, pollutant, fungal presence or activity, poison, presence of toxic or hazardous waste or substances;
 - 2. presence or absence of pests, termites, or other wood-destroying insects or organisms;
 - 3. <u>COMPLIANCE WITH</u> compliance with any ordinances, statutes or restrictions, <u>CODE</u>, listing, testing or protocol authority, utility sources, property association guidelines or requirements, manufacturer or regulatory requirements;
 - 4. insurability, efficiency warrantability, suitability, adequacy, compatibility, capacity, durability, quality reliability, marketability, operating costs, recalls, counterfeit products, product lawsuits, age, energy efficiency; or
 - 5. anticipate future life or future events or changes in performance of any item inspected.
- C. The Inspection Report is not a substitute for disclosures by sellers and real estate agents. Said disclosure statements should be carefully investigated for any material facts that may influence or effect the desirability and/or market value of the Property.
- D. As noted above, the Inspection Report may state that further evaluation of certain items is needed by an expert in the field of the item inspected. By signing this Agreement, Client acknowledges that qualified experts may be needed to further evaluate such items as structural systems, foundations, grading, drainage, roofing, plumbing, electrical systems, HVAC, appliances, sprinkler systems pool system and components, fire/smoke detection systems, septic systems and other observable items as noted in the report. Any such follow-up should take place prior to the expiration of any time limitations such as option or warranty periods.

III. DISCLAIMER OF WARRANTIES

The inspector makes no guarantee or warranty, express or implied, as to any of the following:

- 1. That all defects have been found or that the Inspector will pay for repair of undisclosed defects;
- 2. That any of the items inspected are designed or constructed in a good and workmanlike manner;
- 3. That any of the items inspected will continue to perform in the future as they are performing at time of the inspection; and
- 4. That any of the items inspected are merchantable or fit for any particular purpose.

IV. LIMITATION OF LIABILITY

BY SIGNING THIS AGREEMENT, CLIENT ACKNOWLEDGES THAT THE INSPECTION FEE PAID TO THE INSPECTOR IS NOMINAL GIVEN THE RISK OF LIABILITY ASSOCIATED WITH PERFORMING HOME INSPECTIONS IF LIABILITY COULD NOT BE LIMITED. CLIENT ACKNOWLEDGES THAT WITHOUT THE ABILITY TO LIMIT LIABILITY, THE INSPECTOR WOULD BE FORCED TO CHARGE CLIENT MUCH MORE THAN THE INSPECTION FEE FOR THE INSPECTOR'S SERVICES. CLIENT ACKNOWLEDGES BEING GIVEN THE OPPORTUNITY TO HAVE THIS AGREEMENT REVIEWED BY COUNSEL OF HIS OR HER OWN CHOOSING AND FURTHER ACKNOWLEDGES THE OPPORTUNITY OF HIRING A DIFFERENT INSPECTOR TO PERFORM THE INSPECTION. BY SIGNING THIS AGREEMENT, CLIENT AGREES TO LIABILITY BEING LIMITED TO THE AMOUNT OF THE INSPECTION FEE PAID BY THE CLIENT. \$571.00

V. DISPUTE RESOLUTION

In the event a dispute arises regarding an inspection that has been performed under this agreement, the Client agrees to notify the Inspector within ten (10) days of the date the Client discovers the basis for the dispute so as to give the Inspector a reasonable opportunity to reinspect the property. Client agrees to allow reinspection before any corrective action is taken. Client agrees not to disturb or repair or have repaired anything which might constitute evidence relating to a complaint against the Inspector. Client further agrees that the Inspector can either conduct the reinspection himself or can employ others (at Inspector's expense) to reinspect the property, or both. In the event a dispute cannot be resolved by the Client and the Inspector, the parties agree that any dispute or controversy shall be resolved by mandatory and binding arbitration administered by the American Arbitration Association ("AAA") pursuant to Chapter 171 of the Texas Civil Practice & Remedies Code and in accordance with this arbitration agreement and the commercial arbitration rules of the AAA.

VI. ATTORNEY'S FEES

The Inspector and the Client agree that in the event any dispute or controversy arises as a result of this Agreement, and the services provided hereunder, the prevailing party in that dispute shall be entitled to recover all of the prevailing party's reasonable and necessary attorneys' fees and costs incurred by that party.

VII. EXCLUSIVITY

The Inspection Report is to be prepared exclusively for the Client and is not transferable to anyone in any form. Client gives permission for the Inspector to discuss report findings with real estate agents, specialists, or repair persons for the sake of clarification. A copy of the Inspection Report may be released to the buyers Real Estate Agent.

BY MY SIGNATURE BELOW, I ACKNOWLEDGE THAT I HAVE READ THIS CONTRACT AND THAT THE INSPECTOR DID NOT COERCE, PRESSURE OR RUSH ME TO EXECUTE THIS CONTRACT WITHOUT OPPORTUNITY TO FULLY REVIEW THE CONTRACT AND IF NECESSARY HAVE THE CONTRACT REVIEWED BY AN ATTORNEY; THAT INSPECTOR AGREED TO RESCHEDULE THE INSPECTION IN THE EVENT I REQUIRED ADDITIONAL TIME TO REVIEW THE CONTRACT; THAT I UNDERSTAND THE TERMS AND CONDITIONS AND THAT I AGREE TO BE BOUND BY THESE TERMS AND CONDITIONS. IF CLIENT IS MARRIED, CLIENT REPRESENTS THAT THIS OBLIGATION IS A FAMILY OBLIGATION INCURRED IN THE INTEREST OF THE FAMILY.

Client Signature:	Date:	11/20/2023
\mathcal{O}		

Inspector: Joshua Donaho

TEXAS OFFICIAL WOOD DESTROYING INSECT REPORT

Rule §7.176 Requires this department prescribed form to be used for real estate transactions in Texas regarding the visible presence or absence of wood destroying insects and conditions conducive to infestations of wood destroying insects.

<u>16015 Sunbeam River Dr.</u>	Houston	77084
Inspected Address	City	Zip Code
	SCOPE OF INSPECTION	

- A. This inspection covers only the multi-family structure, primary dwelling or place of business. Sheds, detached garages, lean-tos, fences, guest houses or any other structure will not be included in this inspection report unless specifically noted in Section 5 of this report.
- Β. This inspection is limited to those parts of the structure(s) that are visible and accessible at the time of the inspection. Examples of inaccessible areas include but are not limited to (1) areas concealed by wall coverings, furniture, equipment and stored articles and (2) any portion of the structure in which inspection would necessitate removing or defacing any part of the structure(s) (including the surface appearance of the structure). **Inspection does not cover** any condition or damage which was not visible in or on the structure(s) at time of inspection but which may be revealed in the course of repair or replacement work.
- C. Due to the characteristics and behavior of various wood destroying insects, it may not always be possible to determine the presence of infestation without defacing or removing parts of the structure being inspected. Previous damage to trim, wall surface, etc., is frequently repaired prior to the inspection with putty, spackling, tape or other decorative devices. Damage that has been concealed or repaired may not be visible except by defacing the surface appearance. The WDI inspecting company cannot guarantee or determine that work performed by a previous pest control company, as indicated by visual evidence of previous treatment, has rendered the pest(s) inactive.
- If visible evidence of active or previous infestation of listed wood destroying insects is reported, it should be assumed D. that some degree of damage is present.
- E. If visible evidence is reported, it does not imply that damage should be repaired or replaced. Inspectors of the inspection company usually are not engineers or builders qualified to give an opinion regarding the degree of structural damage. Evaluation of damage and any corrective action should be performed by a qualified expert.

THIS IS NOT A STRUCTURAL DAMAGE REPORT OR A WARRANTY AS TO THE ABSENCE OF WOOD F. **DESTROYING INSECTS.**

- G. If termite treatment (including pesticides, baits or other methods) has been recommended, the treating company must provide a diagram of the structure(s) inspected and proposed for treatment, label of pesticides to be used and complete details of warranty (if any). At a minimum, the warranty must specify which areas of the structure(s) are covered by warranty, renewal options and approval by a certified applicator in the termite category. Information regarding treatment and any warranties should be provided by the party contracting for such services to any prospective buyers of the property. The inspecting company has no duty to provide such information to any person other than the contracting party.
- H. There are a variety of termite control options offered by pest control companies. These options will vary in cost, efficacy, areas treated, warranties, treatment techniques and renewal options.
- Ι. There are some specific guidelines as to when it is appropriate for corrective treatment to be recommended. Corrective treatment may only be recommended if (1) there is visible evidence of an active infestation in or on the structure, (2) there is visible evidence of a previous infestation with no evidence of a prior treatment.
- J. If treatment is recommended based solely on the presence of conducive conditions, a preventive treatment or correction of conducive conditions may be recommended. The buyer and seller should be aware that there may be a variety of different strategies to correct the conducive condition(s). These corrective measures can vary greatly in cost and effectiveness and may or may not require the services of a licensed pest control operator. There may be instances where the inspector will recommend correction of the conducive conditions by either mechanical alteration or cultural changes. Mechanical alteration may be in some instances the most economical method to correct conducive conditions. If this inspection report recommends any type of treatment and you have any questions about this, you may contact the inspector involved, another licensed pest control operator for a second opinion, and/or the Structural Pest Control Service of the Texas Department of Agriculture.

16015 Sunbeam River Dr.		_ <u>Housto</u>	on				7708		
		City	City 1B. 0773025			Zip Code			
1A. SHARPEYE PEST CONTROL Name of Inspection Company		1B. <u>07730</u>	25	SPCS Bus	siness Lice	ense Number			
1C. 10718 Russett Drive	Houston	Texas		7704	42	713	-730-3	151	
Address of Inspection Company	City	State		Zi	ip			phone No.	
1D. Joshua Donaho			1E.	Certified A	pplicator]	(check one)	
Name of Inspector (Please Print)				Technicia	n	\checkmark	Í		
1F. Monday, November 20, 2023			_						
Inspection Date			-			r	_	_	
2. Bridget Matthews Name of Person Purchasing Inspection			Seller L	Agent L	Buyer 🗹	Management	Co. 📙	Other	
3. N/A Owner/Seller									
4. REPORT FORWARDED TO: Title Company of (Under the Structural Pest Control regular	ions only the purc		is required		copy)	Agent 🗹		Buyer 🗹	
The structure(s) listed below were inspected in accord to the conditions listed under the Scope of Inspection.						tural Pest Cont	rol Servic	ce. This report is made subjec	
5A. Main House Only, No Other Inspector	•		y all struct	ares inspected	•				
List structure(s) inspected that may include residence		s and other structure	es on the p	property. (Refe	r to Part A	, Scope of Insp	ection)		
5B. Type of Construction:			_						
Foundation: Slab 🗹 Pier and Beam 🗆 Pier Ty									
Siding: Wood 🗹 Fiber Cement Board 🗹 Brick			/A						
Roof: Composition 🗹 Wood Shingle 🗌 Met	al 📙 Tile 📙 Otl	her <u>N/A</u>							
6A. This company has treated or is treating the struct	ure for the followin	g wood destroying in	nsects: <u>N</u>	O TREATN	MENT F	PERFORM	ED AT	THIS TIME.	
If treating for subterranean termites, the treatment wa	s: F	Partial	Spot		Bait		Other		
If treating for drywood termites or related insets, the tr	eatment was: F	iuli 📙	Limited						
6В. <u>N/A</u>	<u>N/A</u>			<u> </u>					
Date of Treatment by Inspecting Company This company has a contract or warranty in effect for	control of the follow	Common Name of			Name	e of Pesticide,	Bait or Of	ther Method	
				ARRIES N	IO WAI	RRANTY (ON TH	IIS PROPERTY.	
If "Yes", copy(ies) of warranty and trea									
Neither I nor the company for which I am acting have					purchase	of sale of this p	roperty. I	do further state that neither	
nor the company for which I am acting is associate in Signatures:	any way with any	party to this real est	ate transa	ction.					
7A. Joshua Donaho #0813867									
Inspector (Technician or Certified Applicator Nam	e and License Nu	imber)							
Others Present:									
7в. <u>N/A</u>				_					
Apprentices, Technicians, or Certified Applicators	(Names) and Reg	istration/License Nu	imber(s)						
Notice of Inspection Was Posted At or Near:									
_	sted: <u>11/20/202</u> ,	3							
Water Heater Closet									
Beneath the Kitchen Sink				-					
9A. Were any areas of the property obstructed or inac (Refer to Part B & C, Scope of Inspection) If "Yes" sp		Yes 🗹	N						
9B. The obstructed or inaccessible areas include but	•	he following:							
Attic Insulated	area of attic	Plumb	oing Areas	\checkmark	Plant	er box abutting	structure	· 🗆	
Deck 🛛 Sub Floo	rs	Slab J	oints	\checkmark	Craw	I Space			
Soil Grade Too High Heavy Fo	liage	Eaves	;	\checkmark	Weep	pholes			
Other Specify:	Attic Partially Ac	cessible, Construct	ion Voids	, Behind Floo	or/Wall Co	overings, Behi	nd Perso	onal Effects, Storage &	
Furniture								-	
10A. Conditions conducive to wood destroying insect (Refer to Part J, Scope of Inspection) If "Yes" specify		Yes 🗹	Ν	o 🗖					
10B. Conducive Conditions include but are not limited	l to:	_			_			_	
	to Ground Contac		Formbo	ards left in pla	· –	Excessive I	Moisture		
		e too high (L)	Wood F	Rot (M)		Heavy F	oliage (N	·	
	Pile in Contact with	. ,				he Structure (F	R)		
Insufficient ventilation (T) Oth	er (C) 🗹 Spe	cify: Wood in Conc	rete Expa	nsion Joints,	Plumbing	Penetrations,			

Licensed and Regulated by The Texas Department of Agriculture PO Box 12847 Austin, Texas 78711-2847 Phone 866-918-4481, Fax 888-232-2567

16015 Sunbeam River Dr.	Housto	n			77084	1	
Inspected Address 11. Inspection Reveals Visible Evidence in or on the structure:	City Activo I	City Active Infestation Previous Infestation			Zip Code Previous Treatment		
11A. Subterranean Termites	Yes 🗹		Yes		Yes 🗹		
11B. Drywood Termites	Yes 🗆	No 🗹	Yes 🗌	No 🗹	Yes 🗆	No 🗹	
11C. Formosan Termites	Yes 🗖	No 🗹	Yes 🗆	No 🗹	Yes 🗆	No 🗹	
11D. Carpenter Ants	Yes 🗖	No 🗹	Yes 🗌	No 🗹	Yes 🛛	No 🗹	
11E. Other Wood Destroying Insects	Yes 🗖	No 🗹	Yes 🗆	No 🗹	Yes 🗆	No 🗹	
Specify: <u>N/A</u>							
11F. Explanation of signs of previous treatment (including pesticides, baits,	existing treatment	nt stickers or ot	her methods) id	lentified:			
Drill Holes							—
11G. Visible evidence of: <u>Active Drywood Termite Infestation</u>							has been
observed in the following areas: <u>east exterior wall</u> If there is visible evidence of active or previous infestation, it must be noted							
The inspector must draw a diagram including approximate perimeter measured	No □ entified in 10A & <u>least 18-inch</u> can be provid ram of Structu	10B is recomm es off the e: ed. If active ure(s) Insper icate active of	nended as follo xterior wall e wood dest cted previous infesta	ws: Yes 🗹 s., The wo roying inse	2 <u>ood to grou</u> <u>cts are disc</u> of insect by usi	No nd contact overed du	should be ring the_
Evidence of infestation; A-Active; P-Previous; D-Drywood Termites; S-Subt	erranean Termite	es; F-Formosan	Termites; C-C	onducive Con	ditions; B-Ŵood	d Boring Beet	les; H-Carpenter
Ants; Other(s) - Specify							
							-
				2			
Foliage							
			Foliag	e			
18 6			7				
	14						and and

Additional Comments An ACTIVE Infestation of termites was discovered at the time of this inspection. See diagram for Iocation(s). Treatment Recommended.

26

6

10

Wood to ground

10

12

16

Wood to

ground

Active

termites

16015 Sunbeam River Dr. Inspected Address	Houston City	77084 Zip Code
s	tatement of Purchaser	
I have received the original or a legible copy of this form. I have read and undurated understand that my inspector may provide additional information as an adden If additional information is attached, list number of pages: <u>Photo Page, Technologies</u>	dum to this report.	
Signature of Purchaser of Property or their Designee	Date	
Customer or Designee not Present Buyers Initials		

Houston

<u>77084</u>

Inspected Address City Zip Code The digital pictures within this report are a representative sample of active/previous wood destroying insects, locations of active/previous infestations, inaccessible areas, conducive conditions, deficiencies or damages in place and should not be considered to show all. There will be active/previous wood destroying insects, locations of active/previous infestations, inaccessible areas, conducive conditions, deficiencies or damages not represented with digital imaging.





Sharpeye Pest Control Additional Statements Included in the Scope of Inspection / Agreement that are not Promulgated by the Structural Pest Control Service

- A. This inspection is only good for the date and time of the inspection. Sharpeye Pest Control, its Inspectors, employees and agents will not guarantee or warrant the absence of any wood destroying insect. Due to the characteristics and behavior of various wood destroying insects, the insects may not be visible or detectable on the date and time of the inspection. Even with the best inspection, termites can remain hidden and unnoticed for a long period of time. Swarming of wood destroying insects can occur in a short amount of time and may by the first signs of the presence of wood destroying insects that were not detectable at the time of the original inspection. If swarming occurs after the date and time of the original inspection and active wood destroying insects were not detectable at the time of the original inspection. Sharpeye Pest Control, its Inspectors, employees and agents cannot be liable for the non-detectable infestation and will not assume any liability for corrective actions needed and will not assume liability for non-detectable wood damage.
- B. Sharpeye Pest Control Standard Operational Inspection Procedures: The Inspector will perform a visual inspection of the visible and accessible foundation perimeter beam (slab-on-grade foundation), visual inspection of the visible and accessible exterior perimeter beam and accessible interior perimeter beam and piers (pier-&-beam foundation), probe visible and accessible exterior wood for active or signs of previous activity of a wood destroying insects, visual inspection of the structures accessible interior walls, ceiling, baseboards and cabinetry and visual inspection of the accessible areas of the attic.

The inspector will not deface the structure, cut holes, remove panels, pull back carpet, lift floor treatments, cut holes in the floors, wall or ceilings, move boxes, furniture, personal items or effects. The inspector will then complete this WDIR using the SPCS required standards for completing this form. These standards can be provided to you upon request.

- C. Additional Information from Sharpeye Pest Control. AREAS OF POTENTIAL NON-VISIBLE WOOD DESTROYING INSECT ACTIVITY AREAS ARE LISTED BUT NOT LIMITED TO THE FOLLOWING: In the wall voids at the bathroom bathtraps and shower stalls/enclosures, plumbing penetrations within the construction wall voids, below high soil lines, behind heavy foliage, non-visible slab joints, non-visible slab cracks, under and/or behind decks and/or raised patios, behind cosmetic repairs of the foundation beam, within sill plates and between sub-floors and any other area that the Inspector marks as inaccessible in section 6B of this report. Sharpeye Pest Control and its Inspectors, employees and agents will not assume any liability for active infestation of a wood destroying insect that is not visible and/or accessible to the Inspector at the time of the original inspection.
- D. The Inspector will do his/her best to access and to inspect all accessible and visible areas and/or components of the structure. This inspection is only good for the date and time of this inspection and Sharpeye Pest Control, its Inspectors, employees and agents will not assume any liability for non-accessible areas and non-visible wood destroying insects. If for any reason you are unhappy with the performance of the Inspector, his/her findings or unwilling to accept the scope of this inspection. Sharpeye Pest Control will be more than happy to refund to you the cost of this inspection within ten business day's from the date of the original inspection. The refund is contingent on you surrendering all copies of this inspection report back to Sharpeye Pest Control and you releasing Sharpeye Pest Control, its employee and its agents from all future liabilities to the inspected property. This refund cannot be made if the report has already been used to close on a real estate transaction.

WOOD-DESTROYING INSECT INSPECTION AGREEMENT

This is a Wood-Destroying Insect Inspection Agreement ("Agreement") between Sharpeye Pest Control ("INSPECTION COMPANY") and the undersigned client **Bridget Matthews** ("CLIENT"), collectively referred to herein as the "PARTIES." CLIENT agrees to employ the INSPECTION COMPANY to perform a wood-destroying insect inspection as set forth below.

- 1. Property Address. The address of the property to be inspected is: 16015 Sunbeam River Dr. Houston, TX 77084 ("Property").
- 2. Fee. The fee for the inspection service has been included in the cost of the home inspection to be performed by A-Action Home Inspection Group, LLC. By signing this Agreement, Client acknowledges that A-Action Home Inspection Group, LLC and Sharpeye Pest Control are separate and distinct entities.
- 3. **Purpose.** The purpose of the inspection is to attempt to detect the presence of wood-destroying insects by performing a visual inspection of the Property without removing or defacing any part of the structure.

4. Scope of Inspection.

- A. The inspection covers only the multi-family structure, primary dwelling or place of business. Sheds, detached garages, lean-tos, fences, guest houses or any other structure will not be included in this inspection.
- B. The inspection is limited to those parts of the structure that are visible and accessible at the time of the inspection. Examples of inaccessible areas include, but are not limited to, the following: (1) areas concealed by wall coverings, furniture, equipment and stored articles and (2) any portion of the structure in which inspection would necessitate removing or defacing any part of the structure(s) (including the surface appearance of the structure). The inspection does not cover any condition or damage which was not visible in or on the structure(s) at time of inspection but which may be revealed in the course of repair or replacement work.
- C. Client understands and agrees that due to the characteristics and behavior of various wood destroying insects, the inspection may not detect the presence of infestation because the Inspection Company is unable to deface or remove parts of the structure being inspected. Client understands that often, previous damage to trim, wall surface, etc., is frequently concealed with putty, spackling, or other decorative material. Therefore, wood-destroying insects are often not discoverable until sheetrock or other coverings are removed.
- D. If visible evidence of active or previous infestation of wood destroying insects is reported, it should be assumed that some degree of damage is present.
- E. If visible evidence is reported, it does not imply that damage should be repaired or replaced. Inspectors of the inspection company usually are not engineers or builders qualified to give an opinion regarding the degree of structural damage. Evaluation of damage and any corrective action should be performed by a qualified expert.
- F. THE INSPECTION IS NOT A STRUCTURAL DAMAGE INSPECTION OR A WARRANTY AS TO THE ABSENCE OF WOOD DESTROYING INSECTS.
- 5. **Report.** The CLIENT will be provided with a written report of the INSPECTION COMPANY's visual observations and opinions. The Inspection Report provided by the Inspector will contain the Inspector's professional, good-faith opinions. All statements in the report are the Inspector's opinions and should not be construed as statements of fact or factual representations concerning the Property. By signing this Agreement, the Client understands that the services provided by the Inspector fall within the Professional Services Exemption of the Texas Deceptive Trade Practices Act ("DTPA") and agrees that no cause of action exists under the DTPA related to the services provided.
- 6. **Exclusivity.** The report is intended for the sole, confidential and exclusive use and benefit of the CLIENT and the INSPECTION COMPANY has no obligation or duty to any other party. INSPECTION COMPANY accepts no responsibility for use by third parties. There are no third party beneficiaries to this Agreement. This Agreement is not transferable or assignable.

7. LIMITATION OF LIABILITY.

IT IS UNDERSTOOD THE INSPECTION COMPANY IS NOT AN INSURER AND THAT THE INSPECTION AND REPORT SHALL NOT BE CONSTRUED AS A GUARANTEE OR WARRANTY OF ANY KIND. BY SIGNING THIS AGREEMENT, CLIENT ACKNOWLEDGES THAT THE INSPECTION FEE PAID TO THE INSPECTION COMPANY IS NOMINAL GIVEN THE RISK OF LIABILITY ASSOCIATED WITH PERFORMING WOOD-DESTROYING-INSECT INSPECTIONS IF LIABILITY COULD NOT BE LIMITED. CLIENT ACKNOWLEDGES THAT WITHOUT THE ABILITY TO LIMIT LIABILITY, THE INSPECTION COMPANY WOULD BE FORCED TO CHARGE CLIENT MUCH MORE THAN THE INSPECTION FEE FOR THE INSPECTOR'S SERVICES. CLIENT ACKNOWLEDGES BEING GIVEN THE OPPORTUNITY TO HAVE THIS AGREEMENT REVIEWED BY COUNSEL OF HIS OR HER OWN CHOOSING AND FURTHER ACKNOWLEDGES THE OPPORTUNITY OF HIRING A DIFFERENT INSPECTOR TO PERFORM THE INSPECTION. BY SIGNING THIS AGREEMENT, CLIENT AGREES TO LIABILITY BEING LIMITED TO THE AMOUNT OF THE INSPECTION FEE (\$571.00) PAID BY THE CLIENT OR \$500.00, WHICHEVER IS GREATER. THE CLIENT AGREES TO HOLD THE INSPECTION COMPANY AND ITS RESPECTIVE OFFICERS, AGENTS AND EMPLOYEES HARMLESS FROM AND AGAINST ANY AND ALL LIABILITIES, DEMANDS, CLAIMS, AND EXPENSES INCIDENT THERETO FOR INJURIES TO PERSONS AND FOR LOSS OF, DAMAGE TO, DESTRUCTION OF PROPERTY, COST OF REPAIRING OR REPLACING, OR CONSEQUENTIAL DAMAGE ARISING OUT OF OR IN CONNECTION WITH THIS INSPECTION.

- 8. **Disclaimer of Warranties.** The Inspector makes no guarantee, warranty or promise, express or implied, that all signs of past or present termite infestation have been found or that the Inspector will pay for treatment or cost of repairs.
- 9. **Dispute Resolution.** In the event a dispute arises regarding an inspection that has been performed under this agreement, the Client agrees to notify the Inspector within ten (10) days of the date the Client discovers the basis for the dispute so as to give the Inspector a reasonable opportunity to re-inspect the property. Client agrees to allow re-inspection before any corrective action is taken. Client agrees not to disturb or

repair or have repaired anything which might constitute evidence relating to a complaint against the Inspector. Client further agrees that the Inspector can either conduct the re-inspection himself or can employ others (at Inspector's expense) to re-inspect the property, or both. In the event a dispute cannot be resolved by the Client and the Inspector, the parties agree that any dispute or controversy shall be resolved by mandatory and binding arbitration administered by the American Arbitration Association ("AAA") pursuant to Chapter 171 of the Texas Civil Practice & Remedies Code and in accordance with this arbitration agreement and the commercial arbitration rules of the AAA.

- 10. <u>Attorney's Fees.</u> The INSPECTION COMPANY and CLIENT agree that in the event any dispute or controversy arises as a result of this Agreement, and the services provided hereunder, the prevailing party in that dispute shall be entitled to recover all of the prevailing party's reasonable and necessary attorneys' fees and costs incurred by that party.
- 11. **Entire Agreement.** This Agreement represents the entire agreement between the PARTIES. No statement or promise made by the INSPECTION COMPANY or its respective officers, agents or employees shall be binding.

BY MY SIGNATURE BELOW, I ACKNOWLEDGE THAT I HAVE READ THE FOREGOING CONTRACT; THAT I UNDERSTAND THE TERMS AND CONDITIONS AND THAT I AGREE TO BE BOUND BY THESE TERMS AND CONDITIONS. IF CLIENT IS MARRIED, CLIENT REPRESENTS THAT HE OR SHE HAS BEEN AUTHORIZED TO ENTER INTO THIS AGREEMENT ON BEHALF OF HIS OR HER SPOUSE AND/OR OTHER FAMILY MEMBER(S).

 Client Signature:
 Date:
 11/20/2023

Inspector: Joshua Donaho Date: 11/20/2023