



HOME INFORMATION AND AMENITIES

ELCOME to The Hillman Hughes Subdivision from Graywood Homes. These homes are a very proven lifestyle

patio home plans. Available both in first or second floor living set ups. The Lorne Park Plan is very unique for a patio home community with downstairs living, front porch and yard space! The Erindale Plan & The Mavis Plans are a European style second-floor flat living plan with two bedrooms downstairs divided by a full bath. The primary bedroom has sorning ceilings with an incredible spa bathroom and huge closet. With so much natural light in the living room and kitchen. Stainless steel appliances, ECO-Wide features, solid wood cabinets, snow white quartz counter and wood floors.

Some plans include porches, balconies, computer nooks or yards. Hillman Hughes is a brand-new community with ease of access to major shopping, schools and parks. Have you heard about all the new developments in the East End; hike and bike trails directly in front of the subdivision, Tier 1 University and so much more... **CALL TODAY!**





2 Story Living



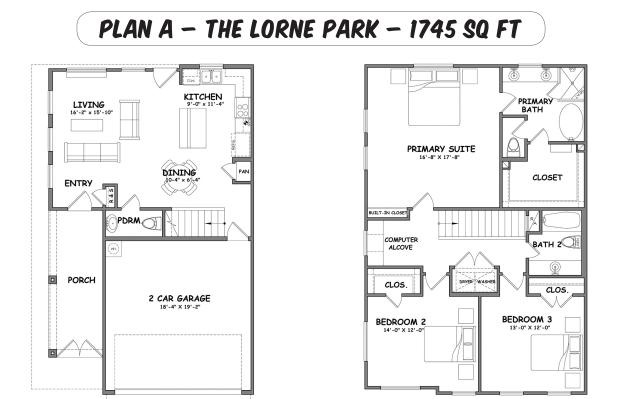
3 Bedrooms



2.5 Bathrooms

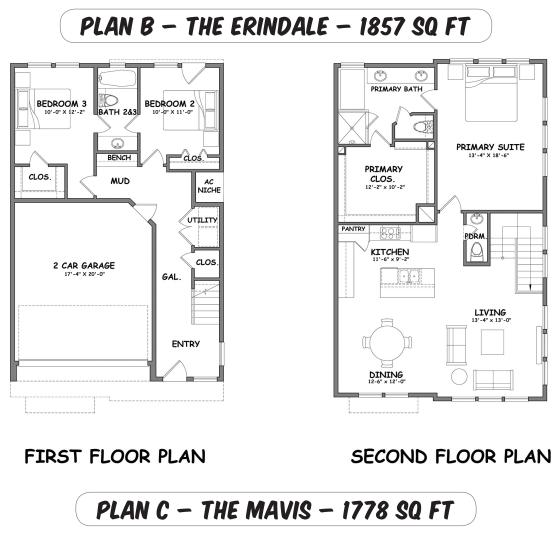
2 Garage

FLOOR PLANS

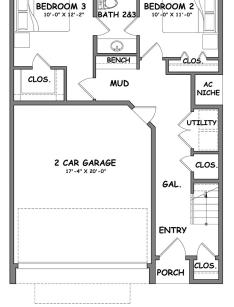


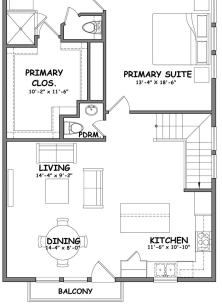
FIRST FLOOR PLAN

SECOND FLOOR PLAN









SECOND FLOOR PLAN

R PLAN

FIRST FLOOR PLAN

SITE PLAN & MAP







Downtown Houston - 2.4 Miles



University of Houston Central - .89 Miles

TMC TEXAS MEDICAL CENTER The Texas Medical Center - 3.3 Miles





Starbucks – 1.5 Miles

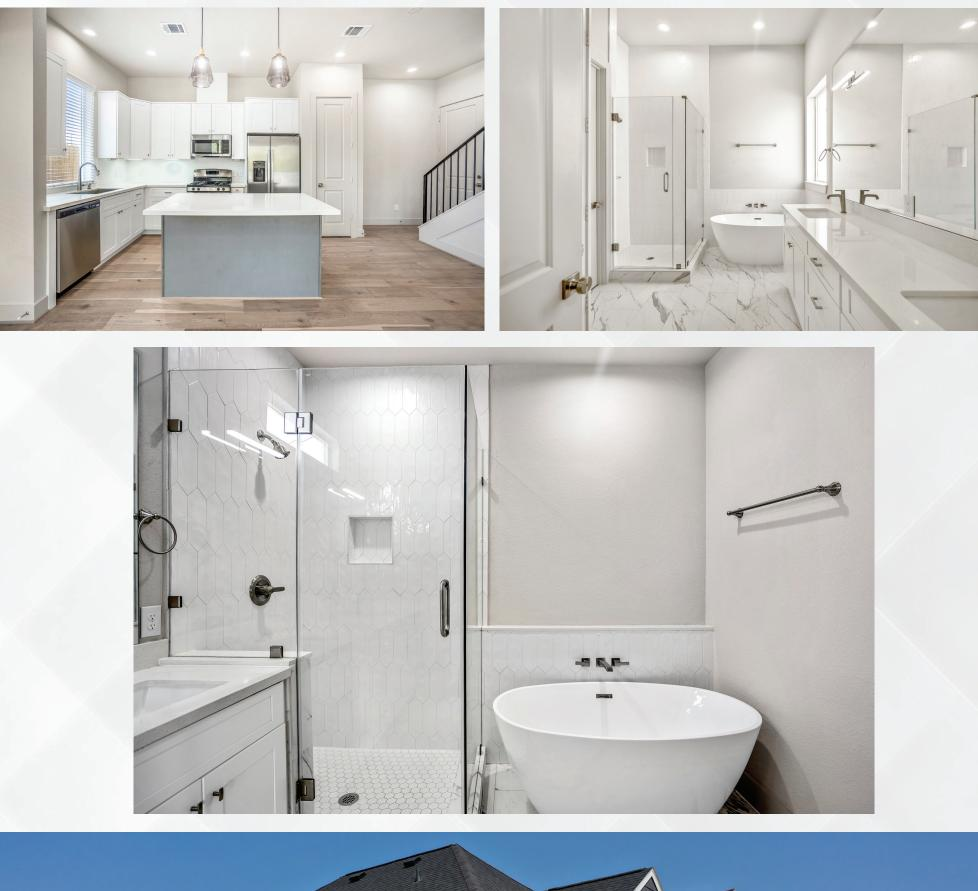


Kroger – 1.3 Miles



H-E-B - 3.0 Miles

Gulf Gate Mall – 2.6 Miles





TROTWOOD REALTY info@txland.net ©713-222-7400