



HOME INFORMATION AND AMENITIES

wood Homes. These homes are a very proven lifestyle patio home plans. Available both in first or second floor living set ups. The Lorne Park Plan is very unique for a patio home community with downstairs living, front porch and yard space! The Erindale Plan & The Mavis Plans are a European style second-floor flat living plan with two bedrooms downstairs divided by a full bath. The primary bedroom has sorning ceilings with an incredible spa bathroom and huge closet. With so much natural light in the living room and kitchen. Stainless steel appliances, ECO-Wide features, solid wood cabinets, snow white quartz counter and wood floors.

Some plans include porches, balconies, computer nooks or yards. Hillman Hughes is a brand-new community with ease of access to major shopping, schools and parks. Have you heard about all the new developments in the East End; hike and bike trails directly in front of the subdivision, Tier 1 University and so much more... CALL TODAY!





2 Story Living



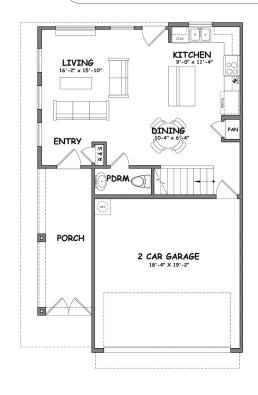


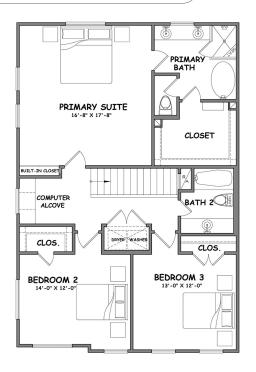




2 Garage

PLAN A - THE LORNE PARK - 1,778 SQ FT

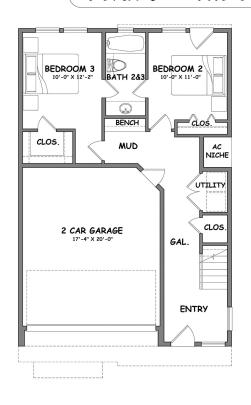


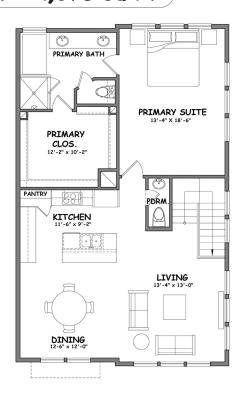


FIRST FLOOR PLAN

SECOND FLOOR PLAN

PLAN B - THE ERINDALE - 1,873 SQ FT

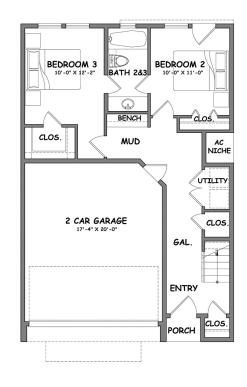


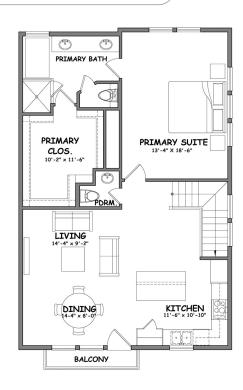


FIRST FLOOR PLAN

SECOND FLOOR PLAN

PLAN C - THE MAVIS - 1778 SQ FT

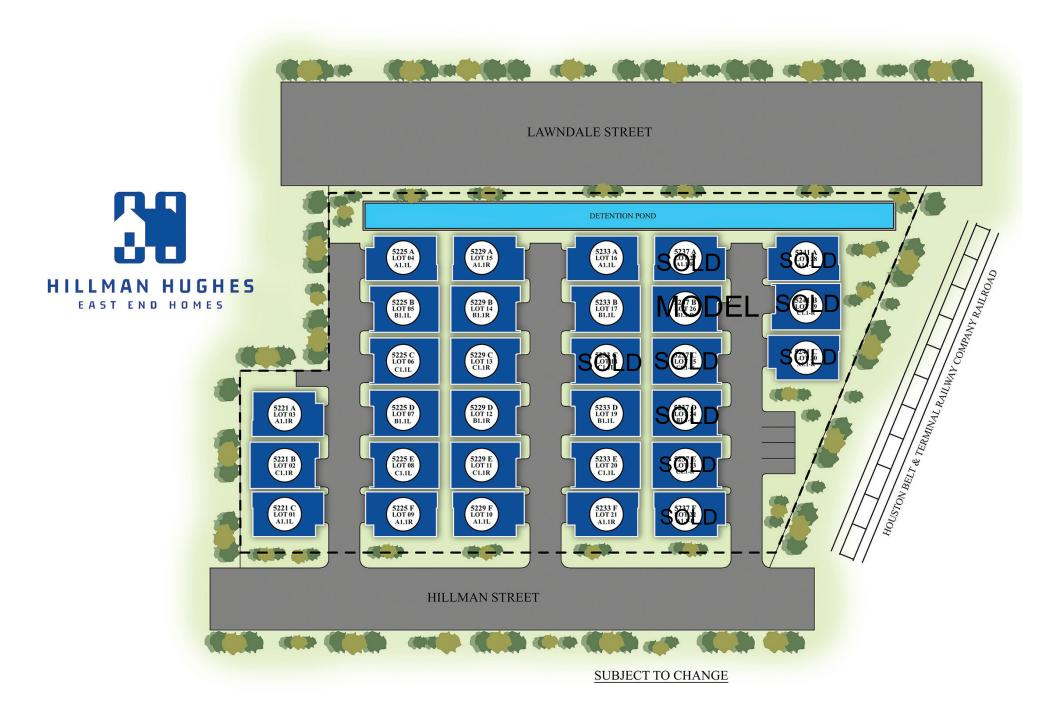




FIRST FLOOR PLAN

SECOND FLOOR PLAN

SITE PLAN & MAP







Downtown Houston - 2.4 Miles



University of Houston Central - .89 Miles



The Texas Medical Center - 3.3 Miles



Gus Wortham Golf Course – 1.8 Miles



Starbucks - 1.5 Miles



Kroger - 1.3 Miles



H-E-B - 3.0 Miles



Gulf Gate Mall - 2.6 Miles









